Office of Institutional Effectiveness

Graduating Student Survey Campus-wide Results Fall 2020

University of Houston **Z** Clear Lake



Office of Institutional Effectiveness

Graduating Student Survey Fall 2020 Summary

The purpose of the Graduating Student Survey is to determine the level of satisfaction of graduating students of their higher education experience at the University of Houston-Clear Lake (UHCL). Secondly, this survey solicits graduating student's opinions regarding topics relevant to the university, ensuring that UHCL maintains the highest quality of instruction and support for success. The percentage of students who would recommend UHCL to family or friends is included in the UHCL progress card each year and is on the next page. The online Graduating Student Survey is conducted in fall and spring semesters using Qualtrics survey software. UHCL launched its semi-annual survey to graduating students for Fall 2020 on October 26, 2020, and the survey was active through December 31, 2020. All students who applied for graduation during the Fall 2020 semester received an invitation to complete the survey. The data is divided by college, degree level, gender, ethnicity, program, or any of the above combinations. The Median completion time for this survey is 7.1 minutes. A summary of data collected in the Graduating Student Survey Fall 2020 by UHCL and by individual schools are contained below.

The final reports are posted online under Graduating Student Survey:

https://www.uhcl.edu/about/administrative-offices/institutional-effectiveness/institutional-research/survey-data.aspx

UHCL Campus-wide

Demographics Information:

- Respondents: A total of 1,135 UHCL graduating students were invited to participate in Fall 2020; the response rate was 34.2% (n=388) compared to Spring 2019 (28.3%), Fall 2018 (28.4%), Spring 2018 (26.9%), Fall 2017 (24.1%).
- Gender: 73 respondents chose not to answer this question.

Males 23.2% (n=73) Females 76.8% (n=242)

 Ethnicity: 67 students chose not to answer this question.

White	36.8%	(n=118)
Black	12.2%	(n=39)
Hispanic	33.6%	(n=108)
Asian	11.5%	(n=37)
American Indian	0.9%	(n=3)
International	1.9%	(n=6)
Multi-racial	2.8%	(n=9)
Hawaiian/Pacific Islande	er 0.3%	(n=1)

 Question: "If you currently have, or will be starting a new job, to what extent is it related to your major or area of study at UHCL?" 158 students chose not to answer this question.

49.3% (n=111) said Directly related 30.2% (n=68) said Somewhat related 20.4% (n=46) said Not related

Overall Satisfaction:

 "Looking back, how would you evaluate the overall education you received from UHCL?" 67 students chose not to answer this question.

87.5% of the respondents (n=281) said they considered the education received at UHCL to be good or better.

 "In your opinion, did UHCL provide an education worthy of your yearly tuition and fees?" 71 students chose not to answer this question.

> 83.3% (n=264) said Yes 16.7% (n=53) said No

 "Would you still choose the same program of study?" 67 students chose not to answer this question.

> 75.1% (n=241) said Yes 9.0% (n=29) said No 15.9% (n=51) said Not Sure

- "Will you recommend UHCL to friends and family considering college?"
- 68 students chose not to answer this question.

90.9% (n=291) said Yes 9.1% (n=29) said No.

College of Business (BUS)

Demographics Information:

- 149 students identified with the BUS
- Gender: 31 Business students chose not to answer this question.

Males	25.4% (n=30)
Females	74.6% (n=88)

 Ethnicity: 29 Business students chose not to answer this question.

White	30.8% (n=37
Black	14.2% (n=17
Hispanic	35.8% (n=43
Asian	14.2% (n=17
American Indian	0.0% (n=0)
International	2.5% (n=3)
Multi-racial	2.5% (n=3)
Hawaiian/Pacific Islander	0.0% (n=0)

- Question: "If you currently have, or will be starting a new job, to what extent is it related to your major or area of study at UHCL?"
 - 60 Business students chose not to answer this question.
 - 47.2% (n=42) said Directly related 33.7% (n=30) said Somewhat related 19.1% (n=17) said Not related

Overall Satisfaction:

 "Looking back, how would you evaluate the overall education you received from UHCL?" 29 Business students chose not to answer this question.

85.0% of the respondents (n=102) said they considered the education received at UHCL to be good or better.

 "In your opinion, did UHCL provide an education worthy of your yearly tuition and fees?" 30 Business students chose not to answer this question.

 "Would you still choose the same program of study?" 29 Business students chose not to answer this question.

```
71.7% (n=86) said Yes
10.0% (n=12) said No
18.3% (n=22) said Not Sure
```

 "Will you recommend UHCL to friends and family considering college?"
 29 Business students chose not to answer this question.

College of Education (COE)

Demographics Information:

- 72 students identified with the COE
- Gender: 10 education students chose not to answer this question.

Males 8.2% (n=5) Females 91.8% (n=56)

 Ethnicity: Nine education students chose not to answer this question.

White	42.9% (n=27
Black	11.1% (n=7)
Hispanic	39.7% (n=25
Asian	3.2% (n=2)
American Indian	0.0% (n=0)
International	1.6% (n=1)
Multi-racial	1.6% (n=1)
Hawaiian/Pacific Islander	0.0% (n=0)

 Question: "If you currently have, or will be starting a new job, to what extent is it related to your major or area of study at UHCL?" 25 education students chose not to answer this guestion.

66.7% (n=30) said Directly related 11.1% (n=5) said Somewhat related 22.2% (n=10) said Not related

Overall Satisfaction:

 "Looking back, how would you evaluate the overall education you received from UHCL?" 15 education students chose not to answer this question.

91.9% of the students (n=57) said they considered the education received at UHCL to be good or better.

 "In your opinion, did UHCL provide an education worthy of your yearly tuition and fees?" 11 education students chose not to answer this question.

> 83.6% (n=51) said Yes 16.4% (n=10) said No

 "Would you still choose the same program of study?" 10 education students chose not to answer this question.

> 83.9% (n=52) said Yes 8.1% (n=5) said No 8.1% (n=5) said Not Sure

 "Will you recommend UHCL to friends and family considering college?"
 11 education students chose not to answer this question.

> 90.2% (n=55) said Yes 9.8% (n=6) said No

College of Human Sciences and Humanities (HSH)

Demographics Information:

- 85 students identified with the HSH
- Gender: 11 HSH students chose not to answer this question.

Males 18.9% (n=14) Females 81.1% (n=60)

• Ethnicity: 10 HSH students chose not to answer this question.

White	42.7% (n=32)
Black	12.0% (n=9)
Hispanic	33.3% (n=25)
Asian	4.0% (n=3)
American Indian	1.3% (n=1)
International	1.3% (n=1)
Multi-racial	4.0% (n=3)
Hawaiian/Pacific Islander	1.3% (n=1)

 Question: "If you currently have, or will be starting a new job, to what extent is it related to your major or area of study at UHCL?" 33 HSH students chose not to answer this question.

34.6% (n=18) said Directly related 32.7% (n=17) said Somewhat related 32.7% (n=17) said Not related

Overall Satisfaction:

 "Looking back, how would you evaluate the overall education you received from UHCL?" Nine HSH students chose not to answer this question.

93.4% of the students (n=71) said they considered the education received at UHCL to be good or better.

 "In your opinion, did UHCL provide an education worthy of your yearly tuition and fees?" 10 HSH students chose not to answer this question..

> 89.3% (n=67) said Yes 10.7% (n=8) said No

 "Would you still choose the same program of study?" Nine HSH students chose not to answer this question.

> 73.7% (n=56) said Yes 5.3% (n=4) said No 21.0% (n=16) said Not Sure

 "Will you recommend UHCL to friends and family considering college?" Nine HSH students chose not to answer this question.

97.4% (n=74) said Yes 2.6% (n=2) said No

College of Science and Engineering (CSE)

Demographics Information:

- 74 students identified with the CSE
- Gender: 12 CSE respondents chose not to answer this question.
 Males 38.7% (n=24)
 Females 61.3% (n=38)
- Ethnicity: 11 CSE respondents chose not to answer this question.

White	34.9% (n=22)
Black	9.5% (n=6)
Hispanic	23.8% (n=15)
Asian	23.8% (n=15)
American Indian	3.2% (n=2)
International	1.6% (n=1)
Multi-racial	3.2% (n=2)
Hawaiian/Pacific Islander	0.0% (n=0)

 Question: "If you currently have, or will be starting a new job, to what extent is it related to your major or area of study at UHCL?" 35 CSE students chose not to answer this question.

53.9% (n=21) said Directly related 28.2% (n=11) said Somewhat related 17.9% (n=7) said Not related

Overall Satisfaction:

 "Looking back, how would you evaluate the overall education you received from UHCL?" 11 CSE students chose not to answer this question.

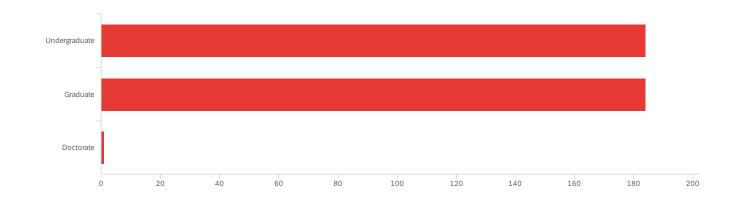
81.0% of the respondents (n=63) said they considered the education received at UHCL to be good or better.

 "In your opinion, did UHCL provide an education worthy of your yearly tuition and fees?" 12 CSE students chose not to answer this guestion.

 "Would you still choose the same program of study?" 11 CSE students chose not to answer this question.

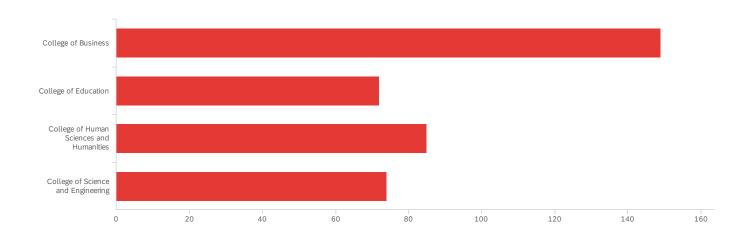
 "Will you recommend UHCL to friends and family considering college?" 11 CSE students chose not to answer this question.

What will be your degree level?



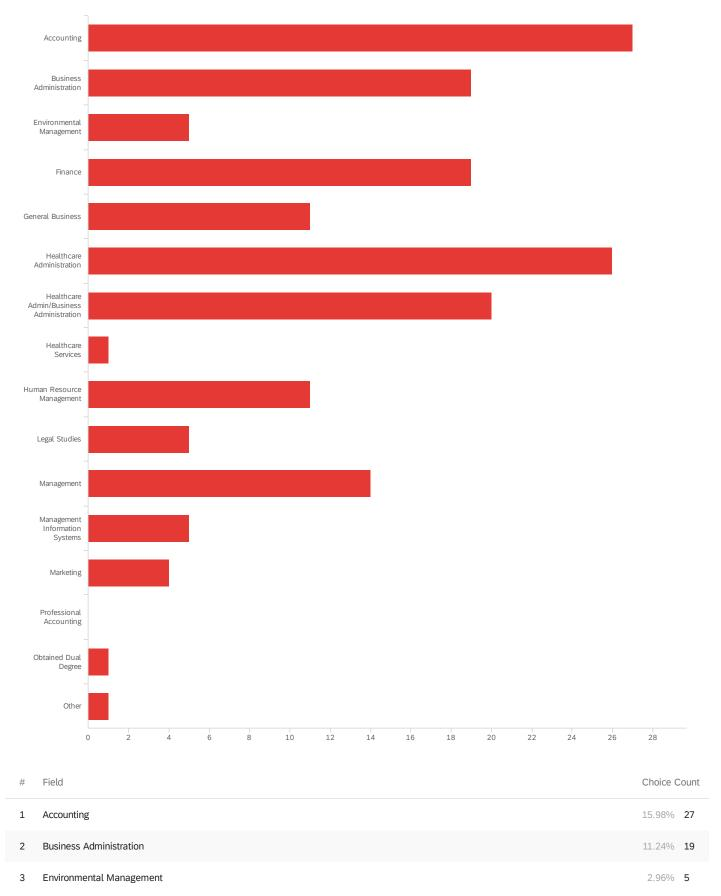
#	Field	Choice C	Count
1	Undergraduate	49.86%	184
2	Graduate	49.86%	184
3	Doctorate	0.27%	1
			369

From which college will you receive your degree?: (A response to this question is required)



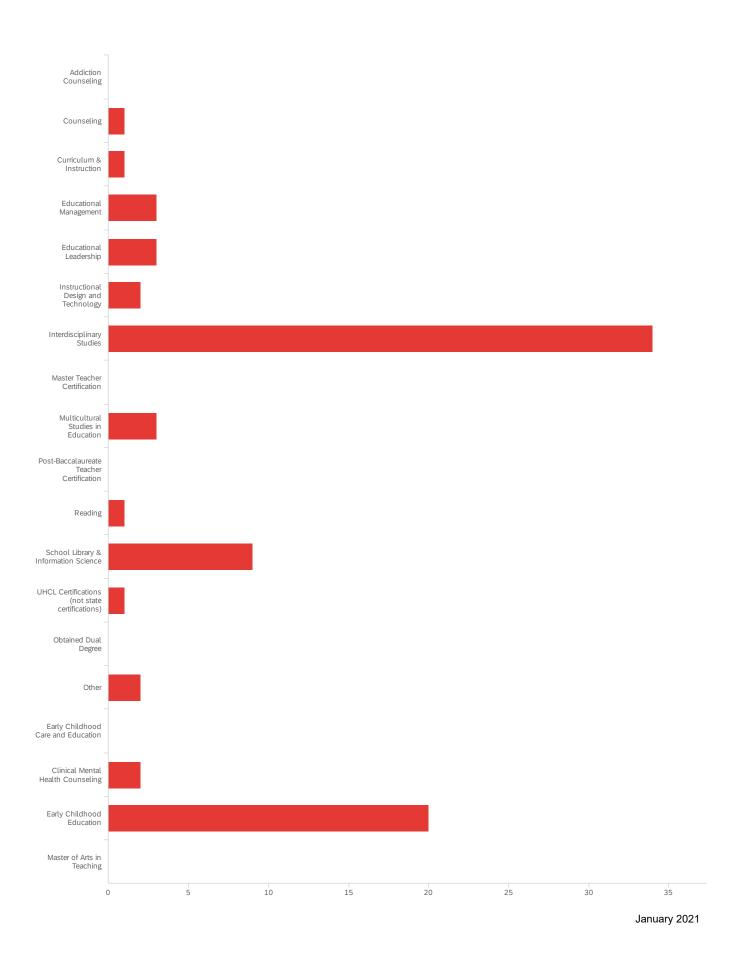
#	Field	Choice C	ount
1	College of Business	39.21%	149
2	College of Education	18.95%	72
3	College of Human Sciences and Humanities	22.37%	85
4	College of Science and Engineering	19.47%	74

What is your primary degree program in the College of Business? {Choose one}



#	Field	Choice (Count
4	Finance	11.24%	19
6	General Business	6.51%	11
7	Healthcare Administration	15.38%	26
8	Healthcare Admin/Business Administration	11.83%	20
9	Healthcare Services	0.59%	1
10	Human Resource Management	6.51%	11
11	Legal Studies	2.96%	5
12	Management	8.28%	14
13	Management Information Systems	2.96%	5
14	Marketing	2.37%	4
15	Professional Accounting	0.00%	0
16	Obtained Dual Degree	0.59%	1
17	Other	0.59%	1

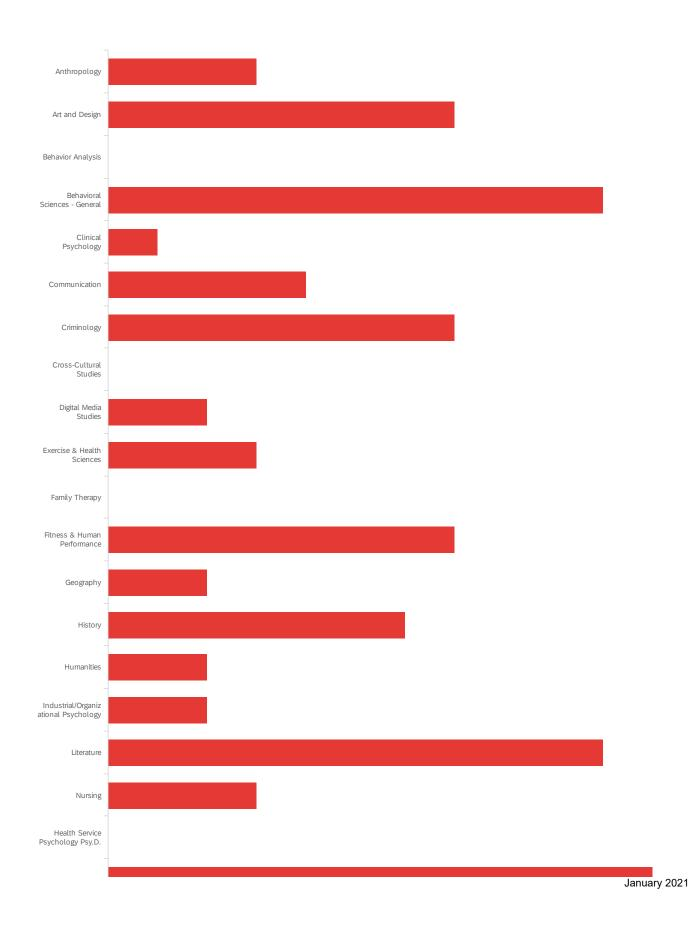
What is your primary degree program in the College of Education? {Choose one}

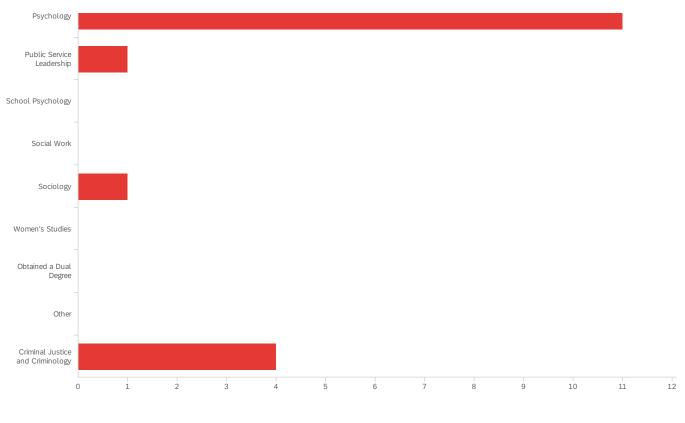


#	Field	Choice Count
1	Addiction Counseling	0.00% 0
2	Counseling	1.22% 1
3	Curriculum & Instruction	1.22% 1
5	Educational Management	3.66% 3
6	Educational Leadership	3.66% 3
7	Instructional Design and Technology	2.44% 2
8	Interdisciplinary Studies	41.46% 34
9	Master Teacher Certification	0.00% 0
10	Multicultural Studies in Education	3.66% 3
11	Post-Baccalaureate Teacher Certification	0.00% 0
12	Reading	1.22% 1
13	School Library & Information Science	10.98% 9
14	UHCL Certifications (not state certifications)	1.22% 1
15	Obtained Dual Degree	0.00% 0
16	Other	2.44% 2
17	Early Childhood Care and Education	0.00% 0
23	Clinical Mental Health Counseling	2.44% 2
24	Early Childhood Education	24.39% 20
25	Master of Arts in Teaching	0.00% 0
		82

What is your primary degree program in the College of Human Sciences and

Humanities? {Choose one}

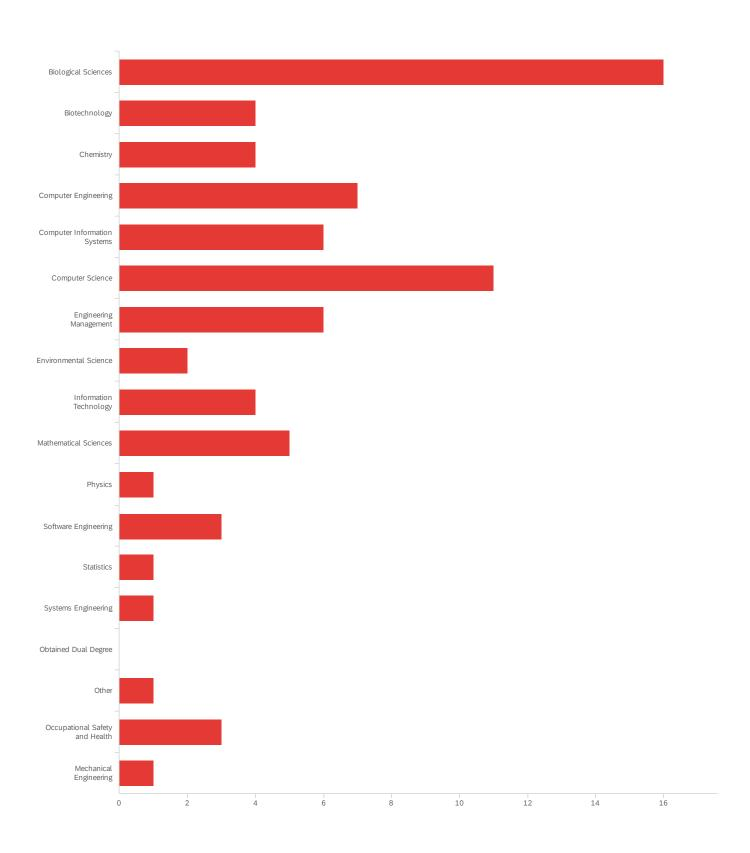




#	Field	Choic Cour	
1	Anthropology	3.49%	3
2	Art and Design	8.14%	7
3	Behavior Analysis	0.00%	0
4	Behavioral Sciences - General	11.63%	10
5	Clinical Psychology	1.16%	1
6	Communication	4.65%	4
7	Criminology	8.14%	7
8	Cross-Cultural Studies	0.00%	0
9	Digital Media Studies	2.33%	2
10	Exercise & Health Sciences	3.49%	3
11	Family Therapy	0.00%	0
12	Fitness & Human Performance	8.14%	7
13	Geography	2.33%	2
15	History	6.98%	6
16	Humanities	2.33%	2
17	Industrial/Organizational Psychology	2.33%	2

#	Field	Choic Coun	
18	Literature	11.63%	10
19	Nursing	3.49%	3
20	Health Service Psychology Psy.D.	0.00%	0
21	Psychology	12.79%	11
22	Public Service Leadership	1.16%	1
23	School Psychology	0.00%	0
24	Social Work	0.00%	0
25	Sociology	1.16%	1
26	Women's Studies	0.00%	0
27	Obtained a Dual Degree	0.00%	0
28	Other	0.00%	0
29	Criminal Justice and Criminology	4.65%	4

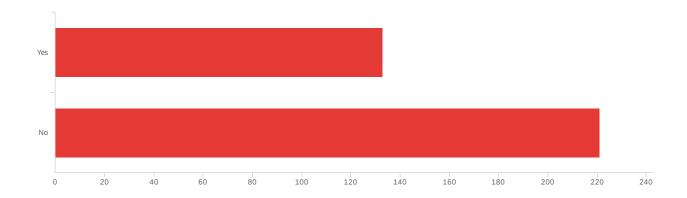
What is your primary degree program in the College of Science and Engineering?



#	Field	Choi Cou	
1	Biological Sciences	21.05%	16
2	Biotechnology	5.26%	4
3	Chemistry	5.26%	4
4	Computer Engineering	9.21%	7
5	Computer Information Systems	7.89%	6
6	Computer Science	14.47%	11
8	Engineering Management	7.89%	6
9	Environmental Science	2.63%	2
10	Information Technology	5.26%	4
11	Mathematical Sciences	6.58%	5
12	Physics	1.32%	1
13	Software Engineering	3.95%	3
14	Statistics	1.32%	1
15	Systems Engineering	1.32%	1
16	Obtained Dual Degree	0.00%	0
17	Other	1.32%	1
18	Occupational Safety and Health	3.95%	3
30	Mechanical Engineering	1.32%	1

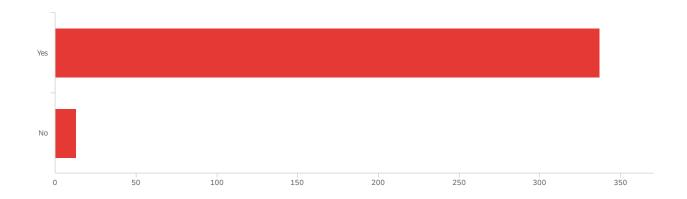
While attending UHCL, did you take any classes away from the main UHCL campus

(e.g., Sugar Land, Pearland, Medical Center, etc.)?



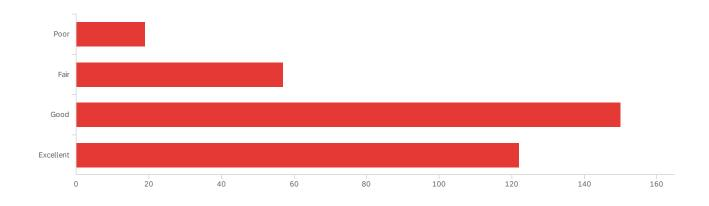
#	Field	Choice Count
1	Yes	37.57% 133
2	No	62.43% 221

While attending UHCL, did you take any web-based/internet classes?



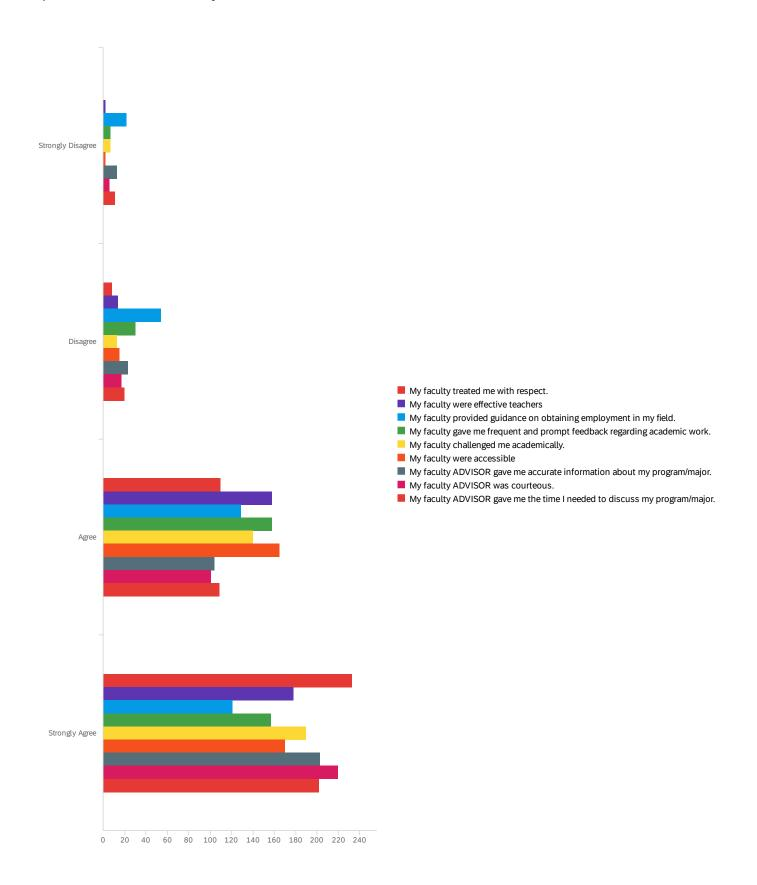
#	# Field	Choice Count
1	1 Yes	96.29% 337
2	2 No	3.71% 13

If you did take web-based/internet courses at UHCL, how would you rate your overall experience using that format?



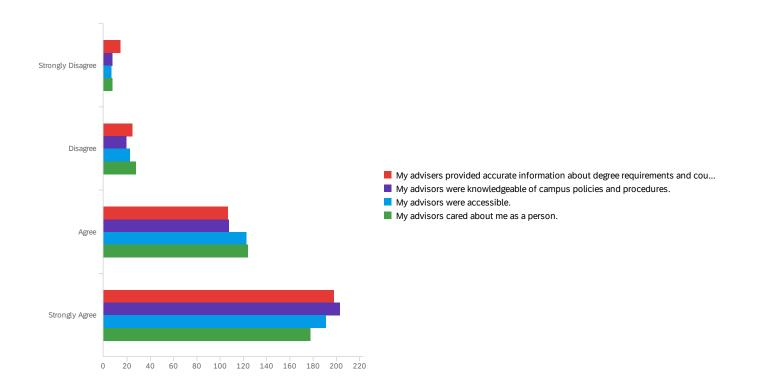
#	Field	Choice Co	ount
1	Poor	5.46%	19
2	Fair	16.38%	57
3	Good	43.10%	150
4	Excellent	35.06%	122

Experiences with Faculty



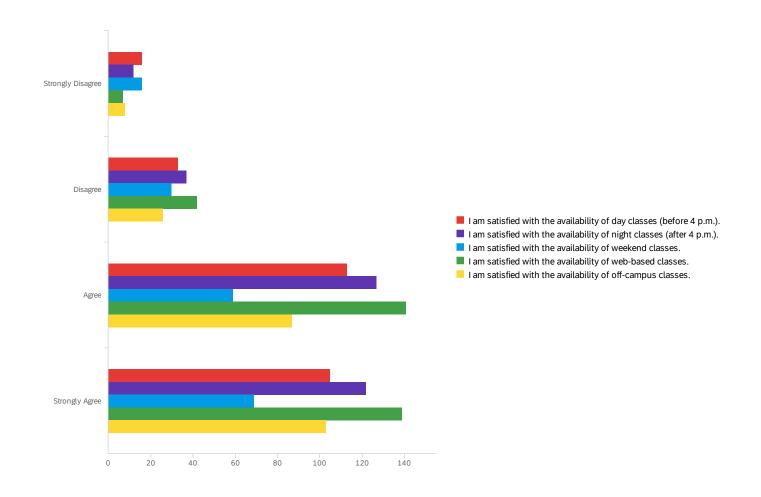
#	Field	Strongly Disagree	Disagree	Agree	Strongly Agree	Total
1	My faculty treated me with respect.	0.00% 0	2.28% 8	31.34% 110	66.38% 233	351
2	My faculty were effective teachers	0.57% 2	3.98% 14	44.89% 158	50.57% 178	352
3	My faculty provided guidance on obtaining employment in my field.	6.75% 22	16.56% 54	39.57% 129	37.12% 121	326
4	My faculty gave me frequent and prompt feedback regarding academic work.	1.99% 7	8.52% 30	44.89% 158	44.60% 157	352
5	My faculty challenged me academically.	2.00% 7	3.71% 13	40.00% 140	54.29% 190	350
6	My faculty were accessible	0.57% 2	4.26% 15	46.88% 165	48.30% 170	352
7	My faculty ADVISOR gave me accurate information about my program/major.	3.79% 13	6.71% 23	30.32% 104	59.18% 203	343
8	My faculty ADVISOR was courteous.	1.74% 6	4.94% 17	29.36% 101	63.95% 220	344
9	My faculty ADVISOR gave me the time I needed to discuss my program/major.	3.22% 11	5.85% 20	31.87% 109	59.06% 202	342

Academic Advising



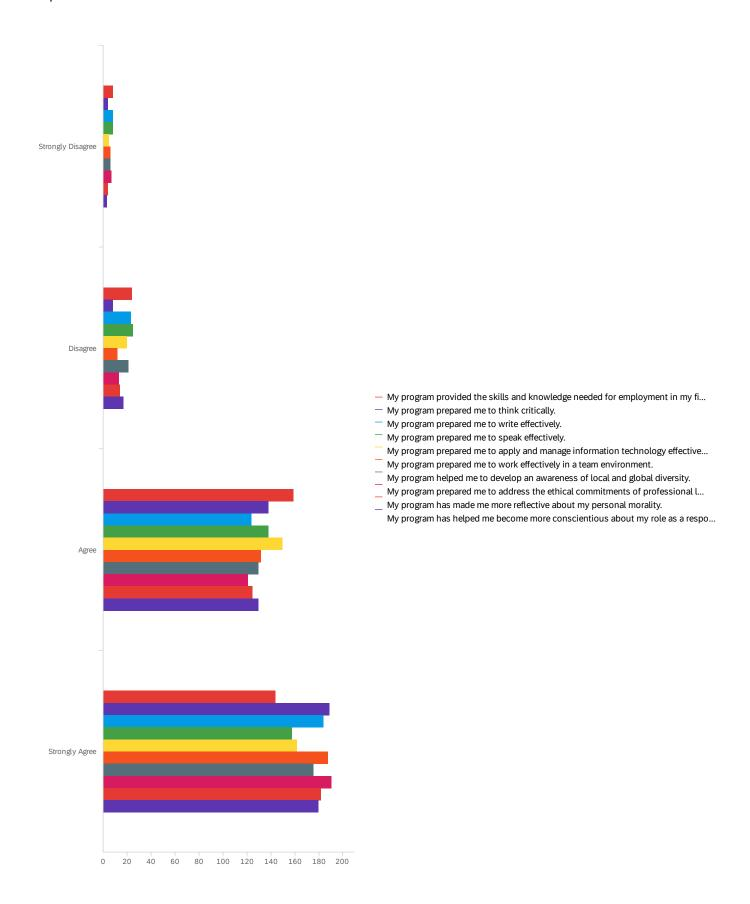
#	Field	Strongly Disagree	Disagree	Agree	Strongly Agree	Total
1	My advisers provided accurate information about degree requirements and course sequencing.	4.35% 15	7.25% 25	31.01% 107	57.39% 198	345
2	My advisors were knowledgeable of campus policies and procedures.	2.36% 8	5.90% 20	31.86% 108	59.88% 203	339
3	My advisors were accessible.	2.03% 7	6.69% 23	35.76% 123	55.52% 191	344
4	My advisors cared about me as a person.	2.37% 8	8.28% 28	36.69% 124	52.66% 178	338

Class Availabilty



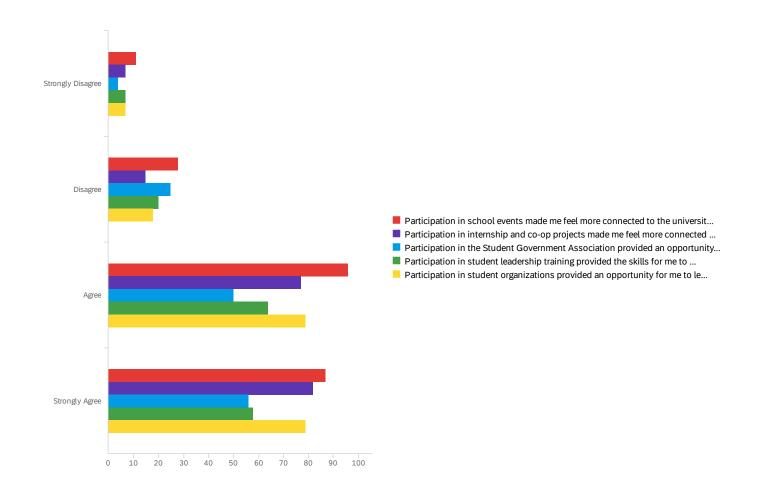
#	Field	Strongly Disagree	Disagree	Agree	Strongly Agree	Total
1	I am satisfied with the availability of day classes (before 4 p.m.).	5.99% 16	12.36% 33	42.32% 113	39.33% 105	267
2	I am satisfied with the availability of night classes (after 4 p.m.).	4.03% 12	12.42% 37	42.62% 127	40.94% 122	298
3	I am satisfied with the availability of weekend classes.	9.20% 16	17.24% 30	33.91% 59	39.66% 69	174
4	I am satisfied with the availability of web-based classes.	2.13% 7	12.77% 42	42.86% 141	42.25% 139	329
5	I am satisfied with the availability of off-campus classes.	3.57% 8	11.61% 26	38.84% 87	45.98% 103	224

Preparation for Professional Life



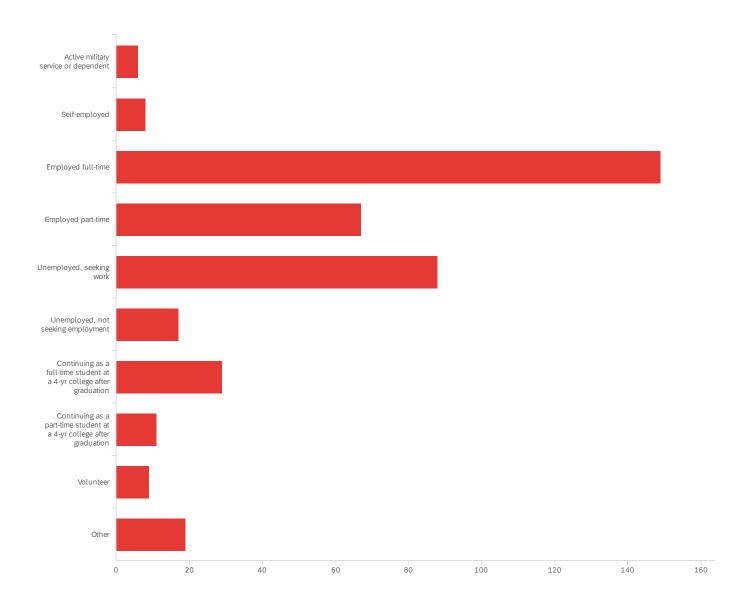
#	Field	Strongly Disagree	Disagree	Agree	Strongly Agree	Total
1	My program provided the skills and knowledge needed for employment in my field.	2.39% 8	7.16% 24	47.46% 159	42.99% 144	335
2	My program prepared me to think critically.	1.18% 4	2.36% 8	40.71% 138	55.75% 189	339
3	My program prepared me to write effectively.	2.36% 8	6.78% 23	36.58% 124	54.28% 184	339
4	My program prepared me to speak effectively.	2.43% 8	7.60% 25	41.95% 138	48.02% 158	329
5	My program prepared me to apply and manage information technology effectively.	1.48% 5	5.93% 20	44.51% 150	48.07% 162	337
6	My program prepared me to work effectively in a team environment.	1.78% 6	3.55% 12	39.05% 132	55.62% 188	338
7	My program helped me to develop an awareness of local and global diversity.	1.80% 6	6.31% 21	39.04% 130	52.85% 176	333
8	My program prepared me to address the ethical commitments of professional life.	2.11% 7	3.92% 13	36.45% 121	57.53% 191	332
9	My program has made me more reflective about my personal morality.	1.23% 4	4.31% 14	38.46% 125	56.00% 182	325
10	My program has helped me become more conscientious about my role as a responsible citizen.	0.91% 3	5.15% 17	39.39% 130	54.55% 180	330

Participation and Involvement



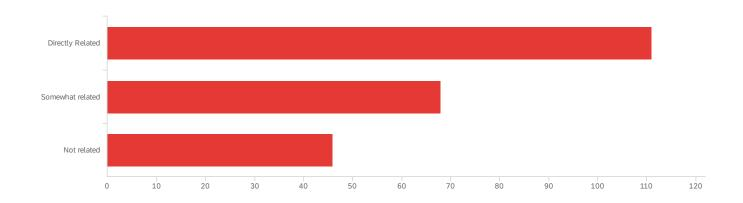
#	Field	Strongly Disagree	Disagree	Agree	Strongly Agree	Total
1	Participation in school events made me feel more connected to the university.	4.95% 11	12.61% 28	43.24% 96	39.19% 87	222
2	Participation in internship and co-op projects made me feel more connected to those in my program/major.	3.87% 7	8.29% 15	42.54% 77	45.30% 82	181
3	Participation in the Student Government Association provided an opportunity for my voice to be heard in the university.	2.96% 4	18.52% 25	37.04% 50	41.48% 56	135
4	Participation in student leadership training provided the skills for me to have a successful academic career.	4.70% 7	13.42% 20	42.95% 64	38.93% 58	149
5	Participation in student organizations provided an opportunity for me to learn from my peers.	3.83% 7	9.84% 18	43.17% 79	43.17% 79	183

What is your current status? (mark all that apply)



#	Field	Choice C	Count
1	Active military service or dependent	1.49%	6
2	Self-employed	1.99%	8
3	Employed full-time	36.97%	149
4	Employed part-time	16.63%	67
5	Unemployed, seeking work	21.84%	88
6	Unemployed, not seeking employment	4.22%	17
8	Continuing as a full-time student at a 4-yr college after graduation	7.20%	29
9	Continuing as a part-time student at a 4-yr college after graduation	2.73%	11
10	Volunteer	2.23%	9
11	Other	4.71%	19

To what extent is your employment related to your major or area of study at UHCL?

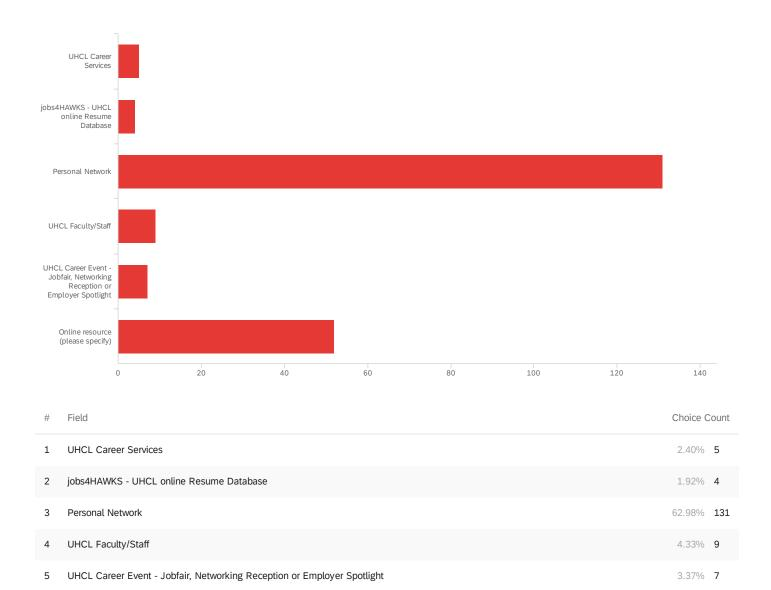


#	Field	Choice C	Count
1	Directly Related	49.33%	111
2	Somewhat related	30.22%	68
3	Not related	20.44%	46
			225

How did you find your position? (Please check all that apply)

6

Online resource (please specify)



208

25.00% **52**

What is your current position?

Job Title:	Employer:
Adjunct instructor	UHCL
Substitute Teacher	CCISD
Gymnastics Coach	Brian Wilcoxon
Department Assistant II	UHCL Writing Center
Rate Compliance Supervisor	American National Insurance Company
Aerospace Engineer	National Aeronautics and Space Administration
Financial Representative	MassMutual
ABLE I Paraprofessional	Pasadena Independent School District
Graphic design intern	LAN engineering
Litigation Paralegal	Simon &O'Rourke Law Firm
Medical Assistant/ Graduate student	Dr. Mohamed Haq
Receptionist	Veterinary Clinic
Sales Lead	Kohls
RN	N/A
Teaching Assistant	UHCL
Project Cost Controller	Chevron
Librarian	Clear Creek ISD
Accounting Clerk	JSC Federal Credit Union
Server	Texas roadhouse
Admin Secretary	Houston Methodist HOspital
Teacher	GCCISD
Inclusion Teacher	Channelview ISD

Job Title:	Employer:
Middle School Librarian	Stafford Municipal School District
Administrative Fellow	Indiana University Health
HSE Specialist	N/A
Senior Bookkeeper	Moon Credit Corp.
IH 2	State of Washington L&I
Teacher assistant	Hisd
Registered Nurse	HCA Houston Healthcare- Clear Lake
Receptionist	N/A
Curbside	HEB
Accounting Clerk	Texas First Bank
Research Coordinator	Baylor College of Medicine
Quality Coordinator	Medicorp
Teaching Assistant / Adjunct Faculty 2021	University of Houston-Clear Lake
Environmental Professional	Albemarle Corporation
Office Manger	HCA
Administrative Fellow	Indiana University Health
Restaurant supervisor	Snooze
Daily Sub	GCCISD
Patient Surgical Coordinator	University of Texas Medical Branch
Software Engineer	ScriptlyRX
Substitute teacher	CCISD
ESL Aide	Deer Park ISD
Reading Teacher	Pasadena ISD
Crew Member	Sonic Drive-In

Job Title:	Employer:
Social Media Manager	Perfect Salon Spa
Analytical Chemist	DCG
Senior Manager	BKD
Senior services director	Chinese Community center
Drafter	Champion Hi-Tech Mfg.
Pro Shop Attendant	City of Mont Belvieu
General Manager	Lucky Brand Jeans
Center Director	Mathnasium
Educator	N/A
Lead Technician	Pasadena Refining System Inc
Office Manager	UT MD Anderson Cancer Center
Medical Laboratory Technologist	Harris Health System
Senior Analyst	Enterprise Products Partners
Perishables Rep	HEB
Educator	Goose Creek CISD
Research Assistant I	Charles Rivers Laboratories
Bilingual Kindergarten Teacher	Aldine ISD-Vardeman EC/Pk/K
Leasing Consultant	Knightvest Management
Founder	BriSun Group
Waittress	IHOP
Credit Analyst	Westlake Chemical
Operations Mgr	BBVA Compass
SPED Resource Aide	Galena Park ISD
Talent Acquisition Coordinator	Macy's

Job Title:	Employer:
Comptroller	Carnes Funeral Home
Hospice Liaison	Amedisys
Server	N/A
Owner/Manager	Krush Smoothies and Bites
Nanny	Rebecca Valentino
Paraprofessional	Clear creek independent school district
Team shift lead	Target
Paraprofessional	San Jacinto Elementary
Craft Employment Manager	Austin Industrial
Sacker/Checker	Arlan's Market
intern	N/A
Librarian	Lamar CISD
n/a	n/a
Teacher	Alief ISD
SPED Resource Aide	Galena Park ISD
Dental - Software Technology Advisor	Patterson Dental Company
PreK Teacher	Pasadena ISD
Hospice Liaison	Amedisys Hospice
Chief Financial Officer	Abundant Life Christian Center
Office Manager	HCP Civil Process
Substitute teacher	CCISD
Substitute Teacher	GCCISD
Engineer	Aerospace and Defense

Job Title:	Employer:
Medical Field	HCA Healthcare
Social Media Blogger	Hedrick's Catering & Events
Substitute Teacher	Pasadena ISD
Patient Access Rep	Houston Methodist Hospital
Servide Delivery Manager	IBM
Software Engineer	EMEX, LLC
Assistant Swim Coach	Lifetime Fitness
Enrollment Specialist	KinderCare Learning Center
Bookkeeper	Myrtle Cruz inc
Assistant Information Technology Director	Chambers County
Mental health technician	Georgetown behavioral health Institute
English Teacher	CCISD
Industrial Hyginiest	State of WA
SSC Psychology Tutor	UHCL
Teaching Assistant	HISD
Activity Coordinator	CIS-ACE
Commmunications Coordinator	Mary Queen
Teller	Amoco FCU
Financial Analyst	SCI
BioMedical Manager	Legacy Community Health Services
Audit Specialist	Be A Champion,Inc.
Senior Business Operations	Baylor College of Medicine
Teacher	Pasadena ISD
Para	Dpisd

Job Title:	Employer:
Industrial Specialist	Republic Services
Police Officer	City Of Houston
Operations Manager	Sumitomo Corporation of Americas
Advisor	Best Buy
Product Zone Specialist	Apple
Communications coordinator	Mary Queen Catholic Church
Teacher	Pasadena ISD
Quality Control Manager	Baker Hughes
Office Manager	N/A
Bookkeeper	LISD
Site Coordinator	Communities In Schools
IT Technician	Netsync
Research Associate II	UTMB
Teacher	Pasadena ISD
Deptuy	Harris County Sheriff's Office
Educator Elementary	Harris County Department of Education
Gymnastics Coach	Acrosports
AVID Tutor/ Substitute Teacher	DPISD
Registered Behavior Technician	Individualized Intervention ABA
HSE Specialist	Baker Hughes
Elementary Library Supervisor	Abilene ISD
Office Manager	Excellence Health Care Inc
AB Paraprofessional	Cypress Fairbanks ISD
Intern	CCISD

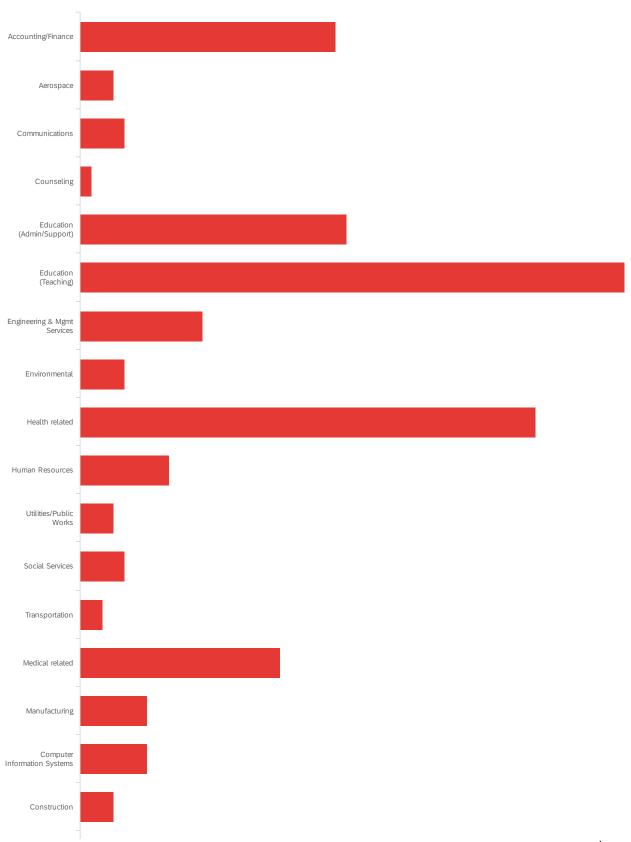
Job Title:	Employer:
Tax Auditor	Franchise Tax Board
HR Coordinator	Kuraray America
Senior Associate	N/A
Server	Desiree Armond Burleigh
Associate Brand Manager	Riviana Foods Inc
Controller	Turnco LLC
Hair Stylist	Great clips
Grad Student	N/A
Teaching Assistant	University of Houston - Clear Lake
Deputy County Clerk	Galveston County
Tech Lab 1	University of Houston Clear Lake
Patient Services Specialist	University of Texas Medical Branch
Office Assistant	Newport Pacific Capital Company
Teachign Assistant	N/A
Senior Scientist	BASF
Medical Scribe/Substitute teacher	ScribeAmerica/Galena Park ISD
Audit Intern	Harper & Pearson LLC
Career Advisor	UHCL Career Services
Customer Service	Kroger
Paralegal	Attorney
Diagnostic Imaging Director	HCA
Substitute teacher	CCISD
Accountant	Midstream & Industrial Controls
Student-Teaching Intern	Clear Creek ISD

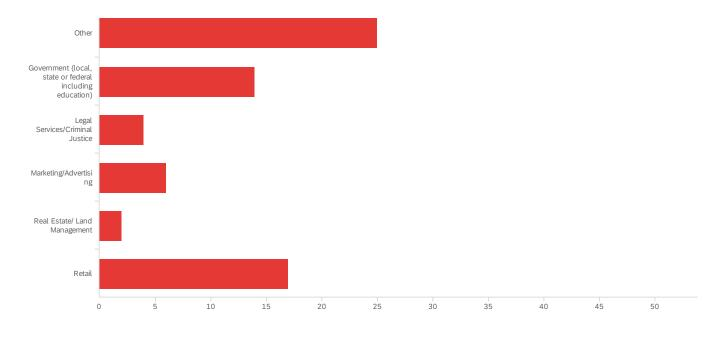
Job Title:	Employer:
Framer	Michaels
Receptionist	Lee College-Advsing/Counseling Dep.
Operations manager	UHCL rec
Towing Vessel Mate/OICNW	G&H Towing Company
Senior Consultant	The Joshua Tree Group
Teaching Assistant	UHCL
Tutor	UHCL
Business owner	Fattig Office Systems
Caregiver	Heart Home Healthcare Inc.
Custodial worker	AAFES
Project Manager	MEI Technologies
Sales Associate	Boot Barn
Senior Administrative Assistant	MD Anderson Cancer Center
Student	N/A
Outreach Coordinator	Community Health Network
Dental Assistant	Kim Ho D.D.S
Sr Staff Mechanical Design Lead IPT Lead	Lockheed Martin
Supply Chain Specialist	Northwestern Memorial Hospital
Student Tech III / Data Analyist (2 different jobs)	UHCL / Lee College
Aide	Pasadena Isd
Clinical Coding Specialist	MD Anderson Cancer Center
Contract Therapist	Heights Treatment Center
Stretch Therapist	Stretch Barre
Archives Intern	UHCL Archives

Job Title:	Employer:
Customer service representative	Texas Parks and Wildlife department
Server	Brinker
Substitute teacher	LPISD
Director, Purchasing	San Jacinto College
Patient services representative	MD Anderson Cancer Center
General Contractor	Ebrom Renovations
Esl aide	Pisd
Title 1 Aide	Pasadena Isd
Staff Accountant	The women's hospital of texas
Staff Accountant - Tax	N/A
Regulatory Specialist	Shell

Which industry best describes your current place of employment?

(Choose all that apply)

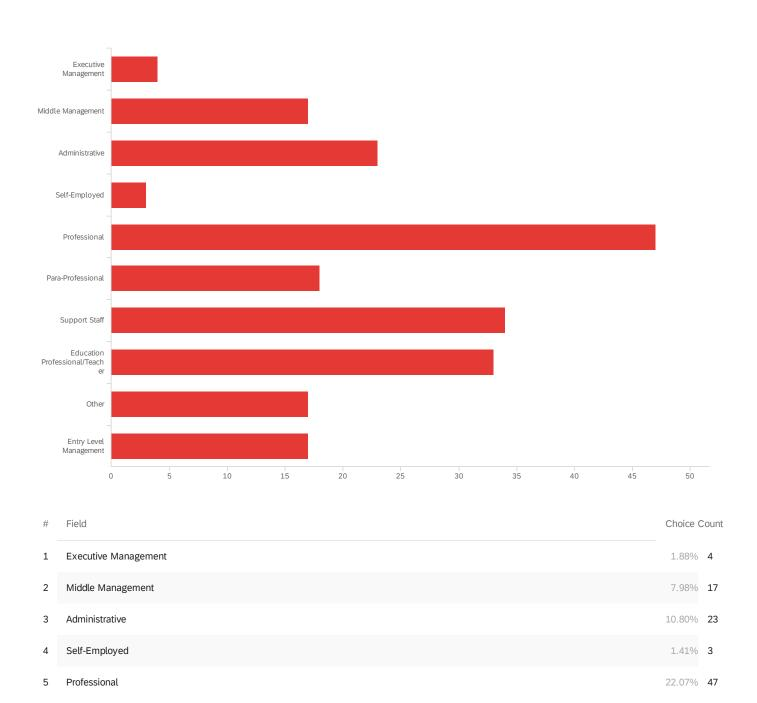




#	Field	Choice (Count
1	Accounting/Finance	8.27%	23
2	Aerospace	1.08%	3
3	Communications	1.44%	4
7	Counseling	0.36%	1
8	Education (Admin/Support)	8.63%	24
9	Education (Teaching)	17.63%	49
10	Engineering & Mgmt Services	3.96%	11
11	Environmental	1.44%	4
15	Health related	14.75%	41
16	Human Resources	2.88%	8
17	Utilities/Public Works	1.08%	3
18	Social Services	1.44%	4
19	Transportation	0.72%	2
20	Medical related	6.47%	18
21	Manufacturing	2.16%	6
24	Computer Information Systems	2.16%	6
25	Construction	1.08%	3
26	Other	8.99%	25
27	Government (local, state or federal including education)	5.04%	14

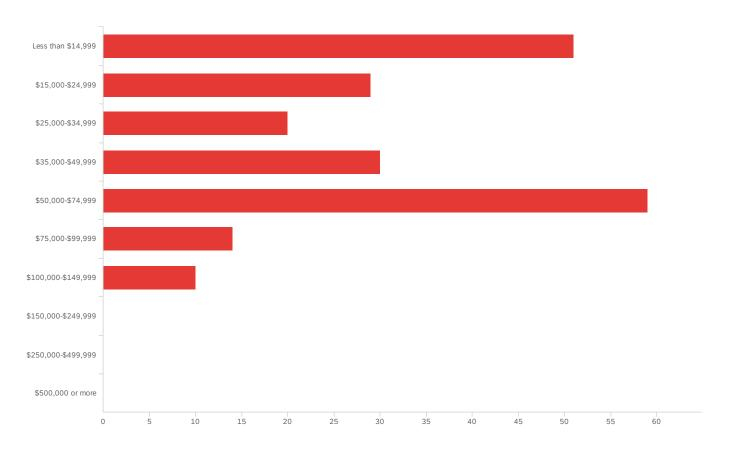
#	Field	Choice C	Count
28	Legal Services/Criminal Justice	1.44%	4
29	Marketing/Advertising	2.16%	6
30	Real Estate/ Land Management	0.72%	2
31	Retail	6.12%	17
			278

What best describes your current professional position? (pick one that best fits you)



#	Field	Choice Count
6	Para-Professional	8.45% 18
7	Support Staff	15.96% 34
8	Education Professional/Teacher	15.49% 33
9	Other	7.98% 17
10	Entry Level Management	7.98% 17

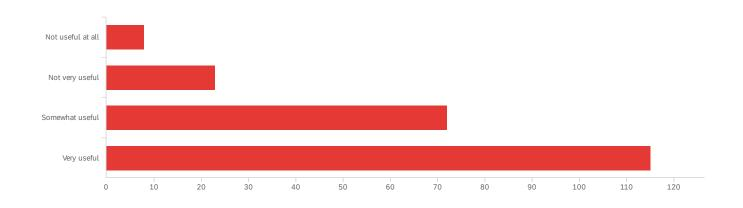
What is your current yearly salary range?



#	Field	Choice C	Count
1	Less than \$14,999	23.94%	51
2	\$15,000-\$24,999	13.62%	29
3	\$25,000-\$34,999	9.39%	20
4	\$35,000-\$49,999	14.08%	30
5	\$50,000-\$74,999	27.70%	59
6	\$75,000-\$99,999	6.57%	14
7	\$100,000-\$149,999	4.69%	10
8	\$150,000-\$249,999	0.00%	0
9	\$250,000-\$499,999	0.00%	0
10	\$500,000 or more	0.00%	0

How useful is what you learned at UHCL in your day-to-day work at your place of

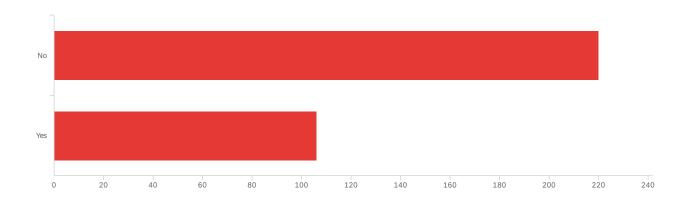
employment?



#	Field	Choice Count	
1	Not useful at all	3.67%	8
2	Not very useful	10.55%	23
3	Somewhat useful	33.03%	72
4	Very useful	52.75%	115

If you are thinking of a new career or a career change, would you like to speak

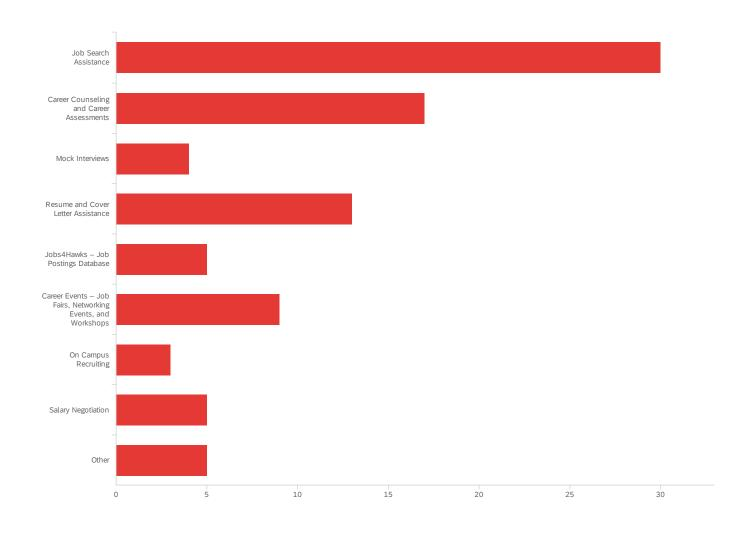
with a Career Counselor?



#	Field	Choice (Count
3	No	67.48%	220
4	Yes	32.52%	106

I would like to speak with a Career Counselor regarding

(please note that you must provide your contact information below if you wish us to contact you):



#	Field	Choice Count	
1	Job Search Assistance	32.97%	30
2	Career Counseling and Career Assessments	18.68%	17
3	Mock Interviews	4.40%	4
4	Resume and Cover Letter Assistance	14.29%	13

#	Field	Choice Count	
5	Jobs4Hawks – Job Postings Database	5.49%	5
6	Career Events – Job Fairs, Networking Events, and Workshops	9.89%	9
7	On Campus Recruiting	3.30%	3
9	Salary Negotiation	5.49%	5
10	Other	5.49%	5
			91

If you have plans for additional education, where are you planning to attend?

If you have plans for additional education, where are you planning to atten
UHCL
Dental school next summer
University of Houston Law Center
n/a
UHCL
San Jacinto's PTA program
I plan to attend UHCL-Clear Lake or University of Houston.
UHCL starting in January 2021
N/A
I'm planning to still attend UHCL
UHCL
Unsure as of yet
UHCL or UH Main
Masters
UHCL
Still researching
Na
I will be attending UHCL for the MA program in History in the Spring semester. But I am also applying to funded programs. If I am accepted into those programs, then I will transfer.
I'm planning to attend The University of Houston Downtown to pursue my Doctorate in Literature.
Grad and medical school
UNT Health Science Center
UTMB or University of Maryland Eastern Shore

Texas Woman's University	
TWU or UTMB	
No	
UHCL	

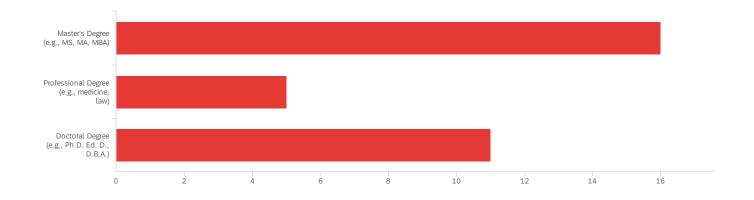
If you have plans for additional education, where are you planning to atten...

If you plan to attend another institution, what is the name of that university?

If you plan to attend another institution, what is the name of that univers
NA
Not sure yet, waiting on acceptances to come in soon
South Texas Law
n/a
San Jacinto
San Jac or UTMB
Unsure
Unsure
нви
I don't know yet
Na
TBD. I am currently in the process of applying. I will only find out in the middle of the spring semester.
see above
Unthsc
UTMB or University of Maryland Eastern Shore
Texas Woman's University
TWU or UTMB
No college
Texas State University

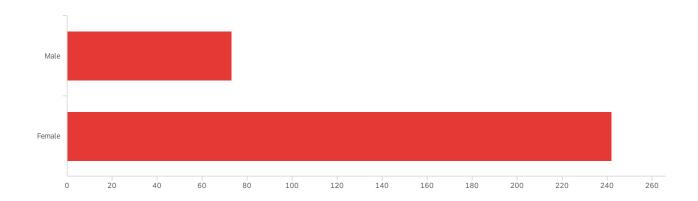
If you plan to continue your education, what is the highest degree you plan to earn

(choose ONE response)?



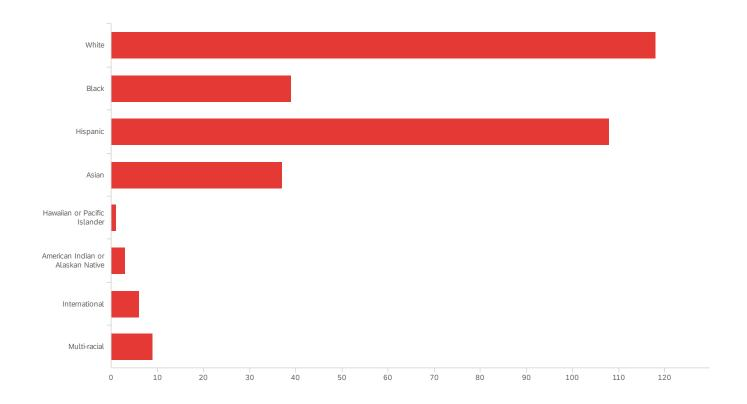
#	Field	Choice Count	
1	Master's Degree (e.g., MS, MA, MBA)	50.00%	16
2	Professional Degree (e.g., medicine, law)	15.63%	5
3	Doctoral Degree (e.g., Ph.D. Ed. D., D.B.A.)	34.38%	11
			32

Gender



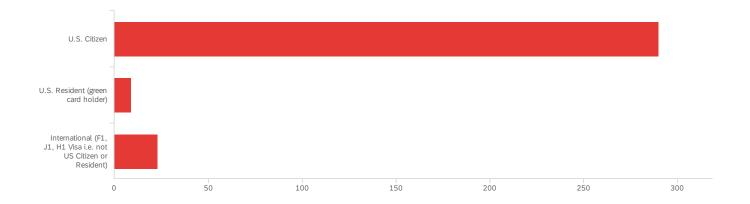
#	Field	Choice Cour	nt
1	Male	23.17% 73	3
2	Female	76.83% 24	12

Ethnicity



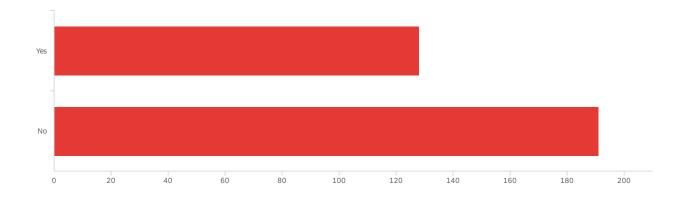
#	Field	Choice C	Count
1	White	36.76%	118
2	Black	12.15%	39
3	Hispanic	33.64%	108
4	Asian	11.53%	37
5	Hawaiian or Pacific Islander	0.31%	1
6	American Indian or Alaskan Native	0.93%	3
7	International	1.87%	6
8	Multi-racial	2.80%	9

Citizenship:



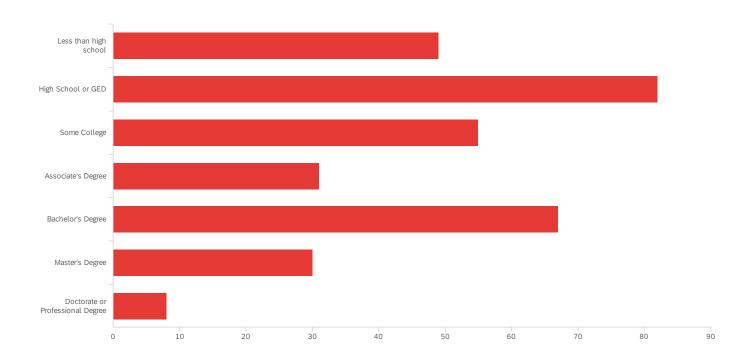
#	Field	Choice C	Count
1	U.S. Citizen	90.06%	290
2	U.S. Resident (green card holder)	2.80%	9
3	International (F1, J1, H1 Visa i.e. not US Citizen or Resident)	7.14%	23
			322

Are you the first person in your family to obtain a degree?



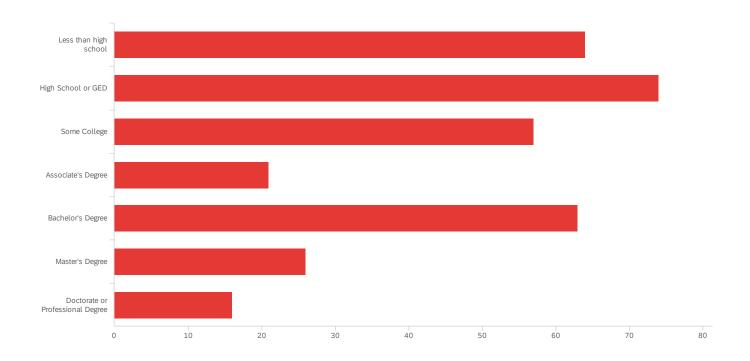
#	# Field	Choice Count
1	L Yes	40.13% 128
2	2 No	59.87% 191

What is the highest level of education achieved by your mother or female guardian?



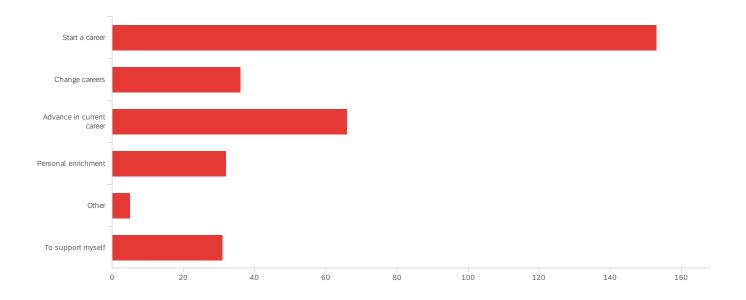
#	Field	Choice C	Count
1	Less than high school	15.22%	49
2	High School or GED	25.47%	82
3	Some College	17.08%	55
4	Associate's Degree	9.63%	31
5	Bachelor's Degree	20.81%	67
6	Master's Degree	9.32%	30
7	Doctorate or Professional Degree	2.48%	8
			322

What is the highest level of education achieved by your father or male guardian?



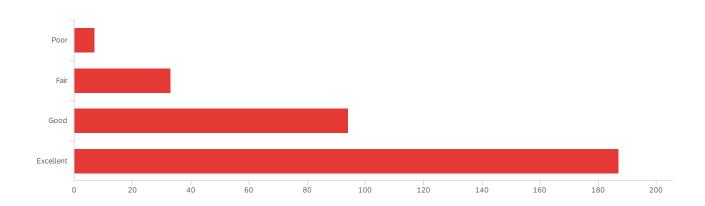
#	Field	Choice (Count
1	Less than high school	19.94%	64
2	High School or GED	23.05%	74
3	Some College	17.76%	57
4	Associate's Degree	6.54%	21
5	Bachelor's Degree	19.63%	63
6	Master's Degree	8.10%	26
7	Doctorate or Professional Degree	4.98%	16
			321

What was your primary reason for obtaining a degree?



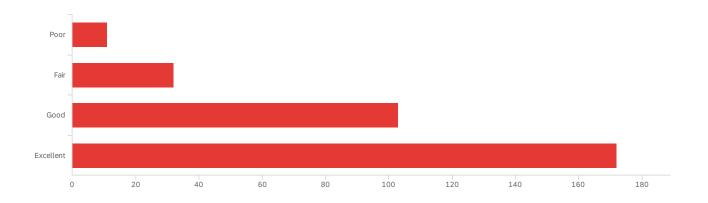
#	Field	Choice C	Count
1	Start a career	47.37%	153
2	Change careers	11.15%	36
3	Advance in current career	20.43%	66
4	Personal enrichment	9.91%	32
5	Other	1.55%	5
6	To support myself	9.60%	31

Looking back, how would you evaluate the overall education you received at UHCL?



#	Field	Choice Count	
1	Poor	2.18%	7
2	Fair	10.28%	33
3	Good	29.28%	94
4	Excellent	58.26%	187

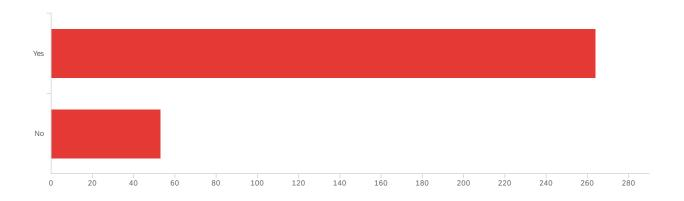
Looking back, how would you evaluate your overall experiences?



#	Field	Choice C	Count
1	Poor	3.46%	11
2	Fair	10.06%	32
3	Good	32.39%	103
4	Excellent	54.09%	172

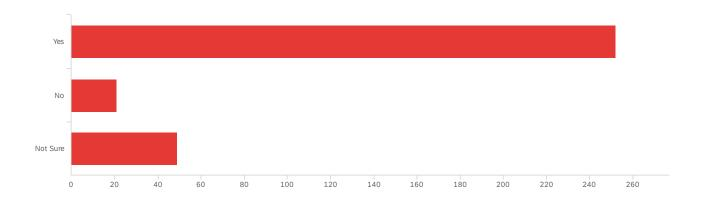
In your opinion, did UHCL provide an education worthy of your

yearly tuition and fees?



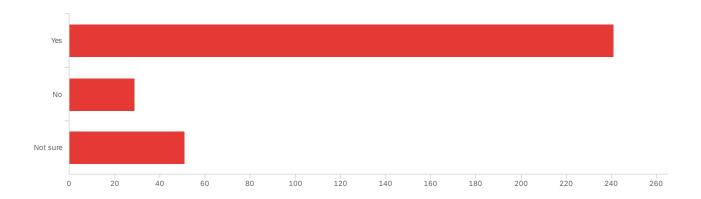
#	Field	Choice Count
23	Yes	83.28% 264
24	No	16.72% 53

Would you still choose to attend UHCL?



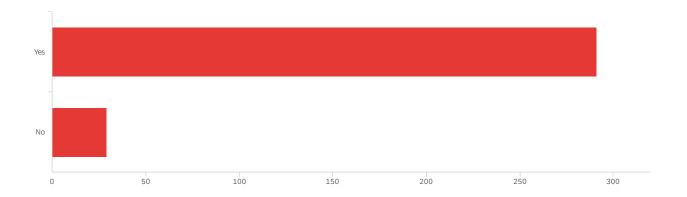
#	Field	Choice C	Count
1	Yes	78.26%	252
2	No	6.52%	21
3	Not Sure	15.22%	49
			322

Would you still choose the same program of study?



#	Field	Choice C	Count
1	Yes	75.08%	241
2	No	9.03%	29
3	Not sure	15.89%	51
			321

Would you recommend UHCL to friends and family considering college?



#	Field	Choice Count
1	Yes	90.94% 291
2	No	9.06% 29

320

End of Report