Office of Institutional Effectiveness

Graduating Student Survey College of Education Fall 2020

University of Houston Z Clear Lake

University of Houston Z Clear Lake

Office of Institutional Effectiveness

Graduating Student Survey Fall 2020 Summary

The purpose of the Graduating Student Survey is to determine the level of satisfaction of graduating students of their higher education experience at the University of Houston-Clear Lake (UHCL). Secondly, this survey solicits graduating student's opinions regarding topics relevant to the university, ensuring that UHCL maintains the highest quality of instruction and support for success. The percentage of students who would recommend UHCL to family or friends is included in the UHCL progress card each year and is on the next page. The online Graduating Student Survey is conducted in fall and spring semesters using Qualtrics survey software. UHCL launched its semi-annual survey to graduating students for Fall 2020 on October 26, 2020, and the survey was active through December 31, 2020. All students who applied for graduation during the Fall 2020 semester received an invitation to complete the survey. The data is divided by college, degree level, gender, ethnicity, program, or any of the above combinations. The Median completion time for this survey is 7.1 minutes. A summary of data collected in the Graduating Student Survey Fall 2020 by UHCL and by individual schools are contained below.

The final reports are posted online under Graduating Student Survey:

https://www.uhcl.edu/about/administrative-offices/institutional-effectiveness/institutional-research/ survey-data.aspx

College of Education (COE)

Demographics Information:

- 72 students identified with the COE
- Gender: 10 education students chose not to answer this question.

Males 8.2% (n=5) Females 91.8% (n=56)

• Ethnicity: Nine education students chose not to answer this question.

White	42.9% (n=27)
Black	11.1% (n=7)
Hispanic	39.7% (n=25)
Asian	3.2% (n=2)
American Indian	0.0% (n=0)
International	1.6% (n=1)
Multi-racial	1.6% (n=1)
Hawaiian/Pacific Islander	0.0% (n=0)

 Question: "If you currently have, or will be starting a new job, to what extent is it related to your major or area of study at UHCL?" 25 education students chose not to answer this question.

66.7% (n=30) said Directly related 11.1% (n=5) said Somewhat related 22.2% (n=10) said Not related

Overall Satisfaction:

 "Looking back, how would you evaluate the overall education you received from UHCL?" 15 education students chose not to answer this question.

> 91.9% of the students (n=57) said they considered the education received at UHCL to be good or better.

 "In your opinion, did UHCL provide an education worthy of your yearly tuition and fees?" 11 education students chose not to answer this question.

> 83.6% (n=51) said Yes 16.4% (n=10) said No

 "Would you still choose the same program of study?" 10 education students chose not to answer this question.

> 83.9% (n=52) said Yes 8.1% (n=5) said No 8.1% (n=5) said Not Sure

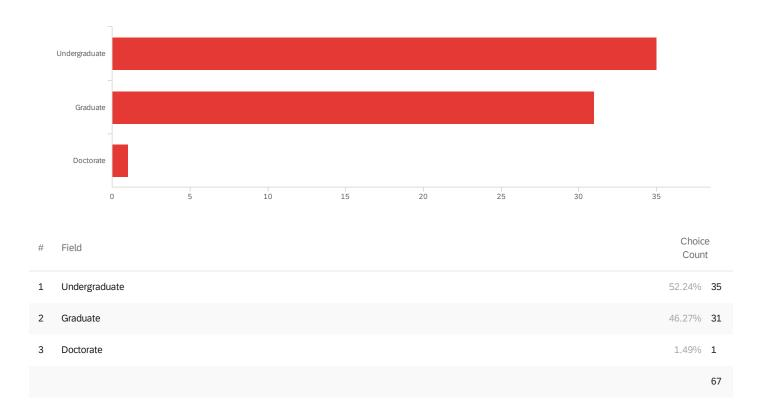
 "Will you recommend UHCL to friends and family considering college?" 11 education students chose not to answer this question.

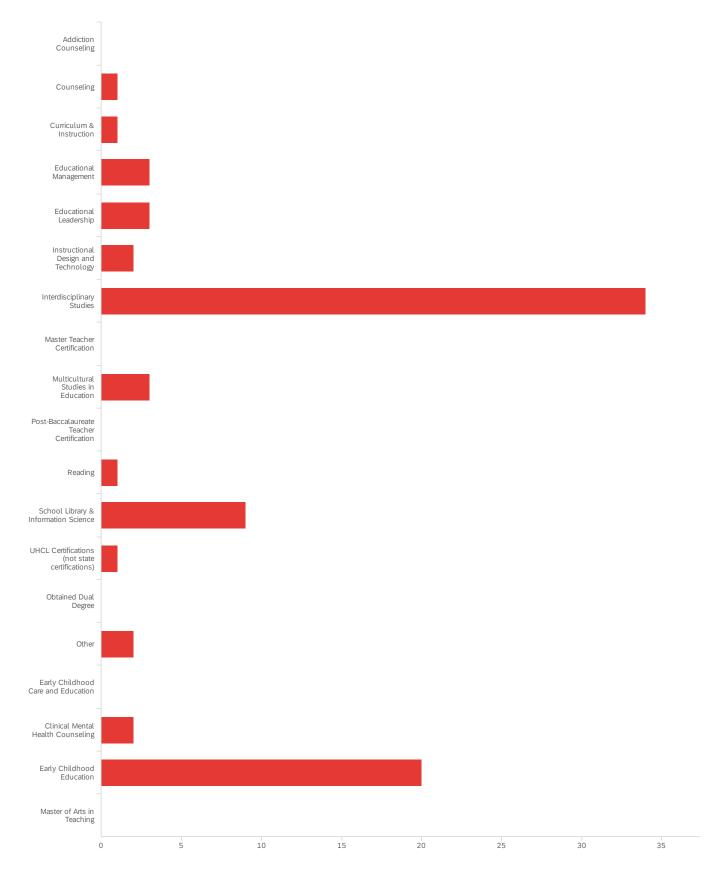
> 90.2% (n=55) said Yes 9.8% (n=6) said No

Education

Graduating Student Survey Fall 2020 email

What will be your degree level?



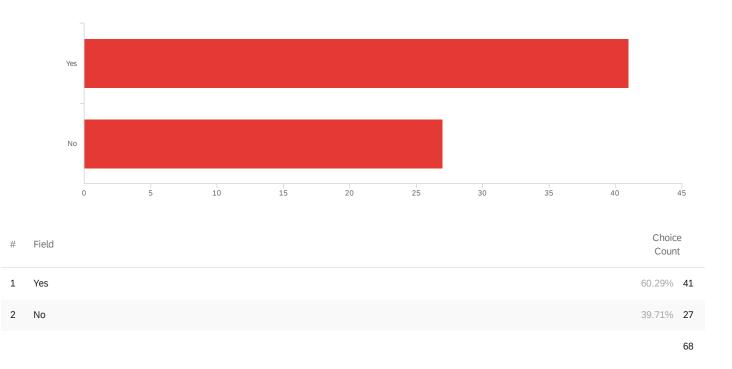


What is your primary degree program in the College of Education? {Choose one}

#	Field	Choic Coun	
1	Addiction Counseling	0.00%	0
2	Counseling	1.22%	1
3	Curriculum & Instruction	1.22%	1
5	Educational Management	3.66%	3
6	Educational Leadership	3.66%	3
7	Instructional Design and Technology	2.44%	2
8	Interdisciplinary Studies	41.46%	34
9	Master Teacher Certification	0.00%	0
10	Multicultural Studies in Education	3.66%	3
11	Post-Baccalaureate Teacher Certification	0.00%	0
12	Reading	1.22%	1
13	School Library & Information Science	10.98%	9
14	UHCL Certifications (not state certifications)	1.22%	1
15	Obtained Dual Degree	0.00%	0
16	Other	2.44%	2
17	Early Childhood Care and Education	0.00%	0
23	Clinical Mental Health Counseling	2.44%	2
24	Early Childhood Education	24.39%	20
25	Master of Arts in Teaching	0.00%	0
			82

While attending UHCL, did you take any classes away from the main UHCL campus

(e.g., Sugar Land, Pearland, Medical Center, etc.)?

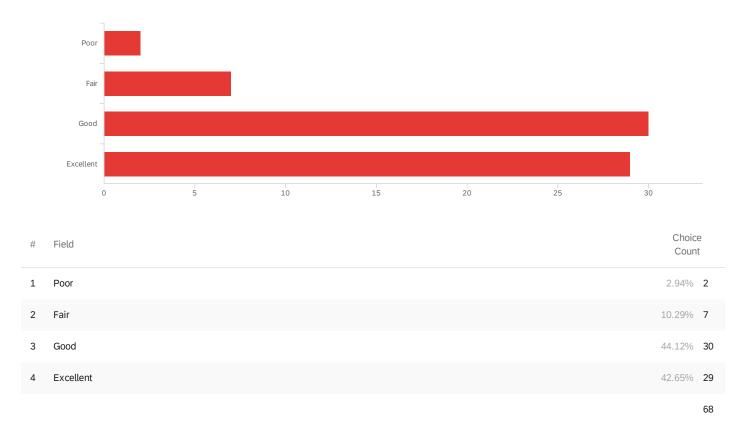


Yes No 10 20 30 40 50 70 60 0 # Field Choice Count 100.00% 68 1 Yes 0.00% **0** 2 No 68

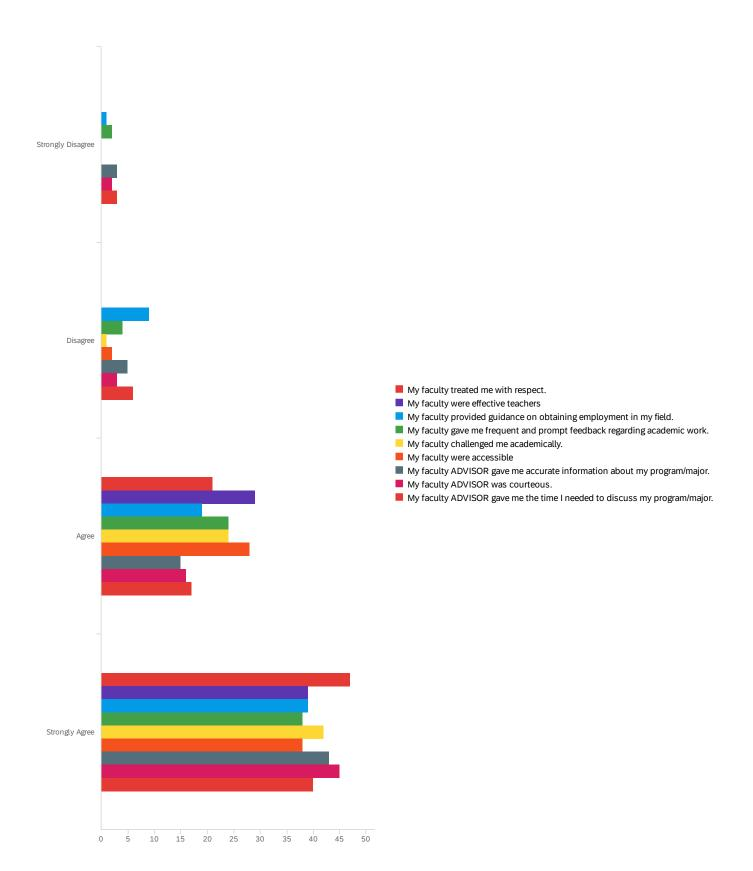
While attending UHCL, did you take any web-based/ internet classes?

If you did take web-based/internet courses at UHCL, how would you rate your overall

experience using that format?

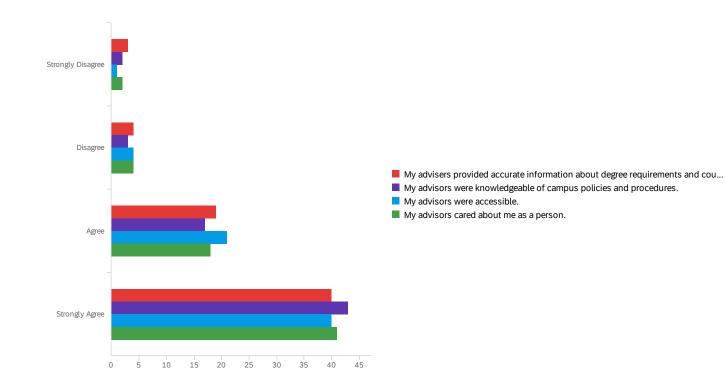


Experiences with Faculty



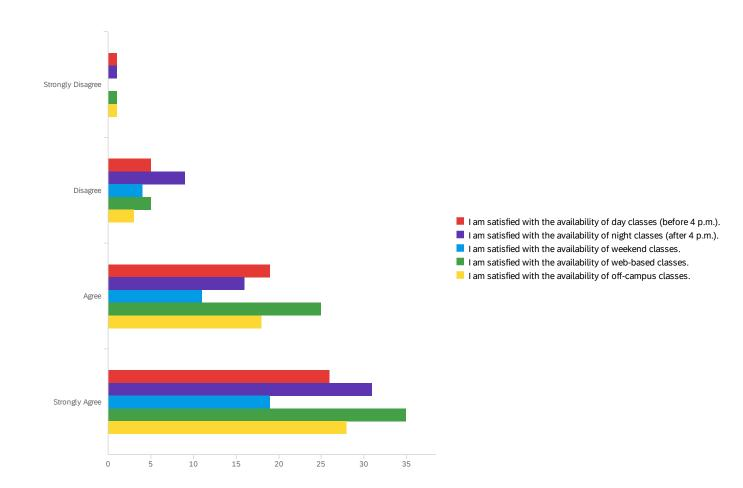
#	Field	Strongly Disagree	Disagree	Agree	Strongly Agree	Total
1	My faculty treated me with respect.	0.00% 0	0.00% 0	30.88% 21	69.12% 47	68
2	My faculty were effective teachers	0.00% 0	0.00% 0	42.65% 29	57.35% 39	68
3	My faculty provided guidance on obtaining employment in my field.	1.47% 1	13.24% 9	27.94% 19	57.35% 39	68
4	My faculty gave me frequent and prompt feedback regarding academic work.	2.94% 2	5.88% 4	35.29% 24	55.88% 38	68
5	My faculty challenged me academically.	0.00% 0	1.49% 1	35.82% 24	62.69% 42	67
6	My faculty were accessible	0.00% 0	2.94% 2	41.18% 28	55.88% 38	68
7	My faculty ADVISOR gave me accurate information about my program/major.	4.55% 3	7.58% 5	22.73% 15	65.15% 43	66
8	My faculty ADVISOR was courteous.	3.03% 2	4.55% 3	24.24% 16	68.18% 45	66
9	My faculty ADVISOR gave me the time I needed to discuss my program/major.	4.55% 3	9.09% 6	25.76% 17	60.61% 40	66

Academic Advising



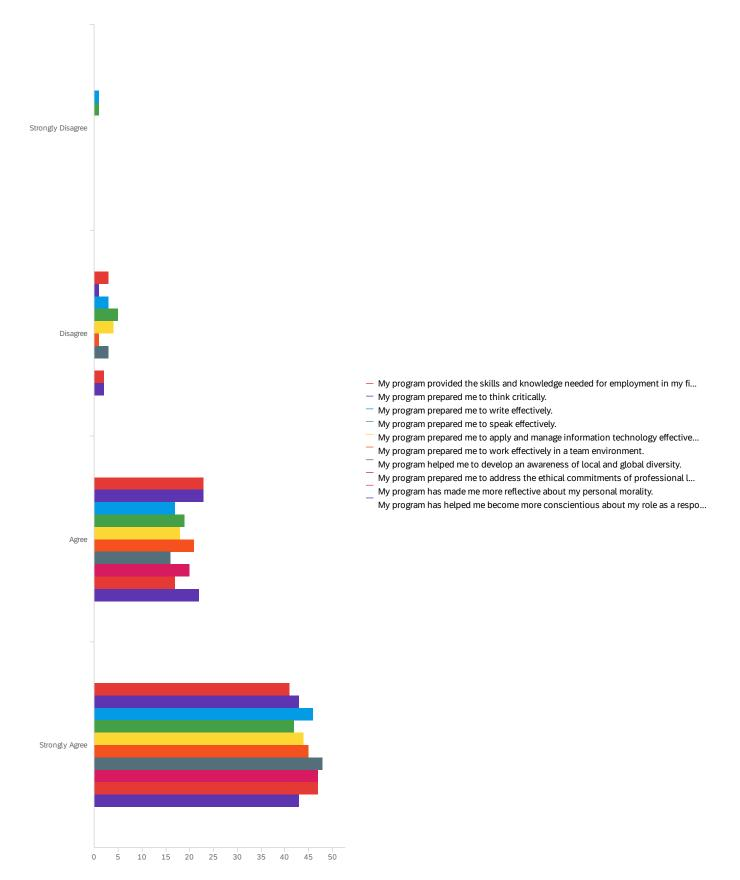
#	Field	Strongly Disagree	Disagree	Agree	Strongly Agree	Total
1	My advisers provided accurate information about degree requirements and course sequencing.	4.55% 3	6.06% 4	28.79% 19	60.61% 40	66
2	My advisors were knowledgeable of campus policies and procedures.	3.08% 2	4.62% 3	26.15% 17	66.15% 43	65
3	My advisors were accessible.	1.52% 1	6.06% 4	31.82% 21	60.61% 40	66
4	My advisors cared about me as a person.	3.08% 2	6.15% 4	27.69% 18	63.08% 41	65

Class Availability



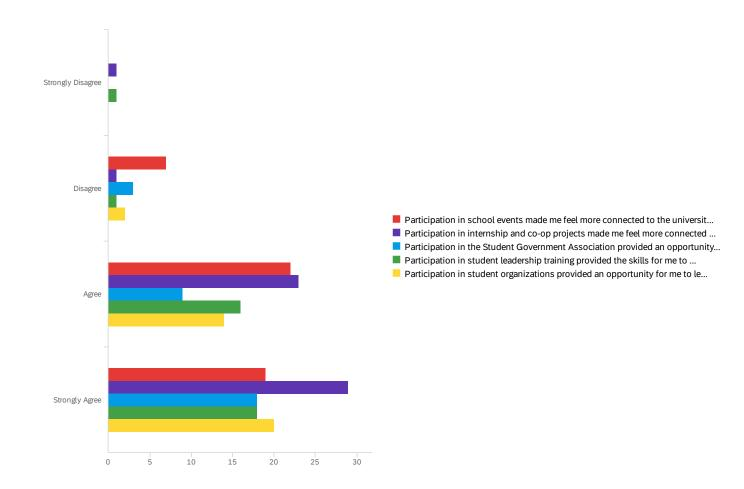
#	Field	Strongly Disagree	Disagree	Agree	Strongly Agree	Total
1	I am satisfied with the availability of day classes (before 4 p.m.).	1.96% 1	9.80% 5	37.25% 19	50.98% 26	51
2	I am satisfied with the availability of night classes (after 4 p.m.).	1.75% 1	15.79% 9	28.07% 16	54.39% 31	57
3	I am satisfied with the availability of weekend classes.	0.00% 0	11.76% 4	32.35% 11	55.88% 19	34
4	I am satisfied with the availability of web-based classes.	1.52% 1	7.58% 5	37.88% 25	53.03% 35	66
5	I am satisfied with the availability of off-campus classes.	2.00% 1	6.00% 3	36.00% 18	56.00% 28	50

Preparation for Professional Life

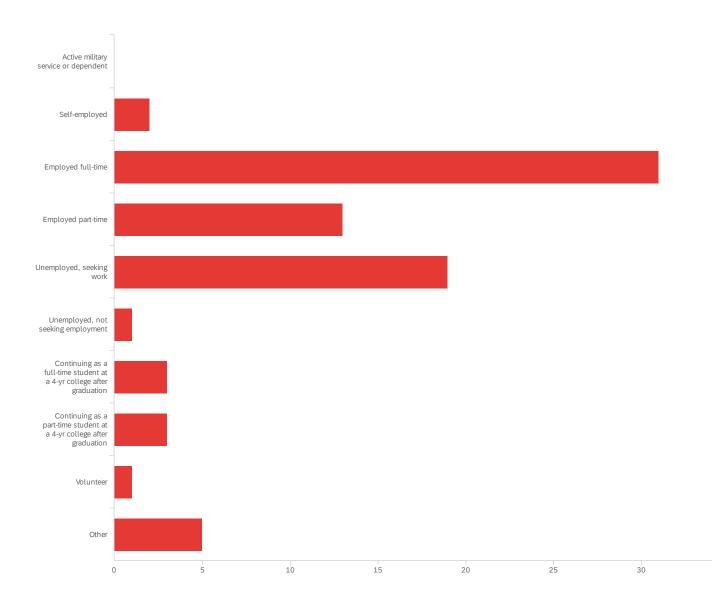


#	Field	Strongly Disagree	Disagree	Agree	Strongly Agree	Total
1	My program provided the skills and knowledge needed for employment in my field.	0.00% 0	4.48% 3	34.33% 23	61.19% 41	67
2	My program prepared me to think critically.	0.00% 0	1.49% 1	34.33% 23	64.18% 43	67
3	My program prepared me to write effectively.	1.49% 1	4.48% 3	25.37% 17	68.66% 46	67
4	My program prepared me to speak effectively.	1.49% 1	7.46% 5	28.36% 19	62.69% 42	67
5	My program prepared me to apply and manage information technology effectively.	0.00% 0	6.06% 4	27.27% 18	66.67% 44	66
6	My program prepared me to work effectively in a team environment.	0.00% 0	1.49% 1	31.34% 21	67.16% 45	67
7	My program helped me to develop an awareness of local and global diversity.	0.00% 0	4.48% 3	23.88% 16	71.64% 48	67
8	My program prepared me to address the ethical commitments of professional life.	0.00% 0	0.00% 0	29.85% 20	70.15% 47	67
9	My program has made me more reflective about my personal morality.	0.00% 0	3.03% 2	25.76% 17	71.21% 47	66
10	My program has helped me become more conscientious about my role as a responsible citizen.	0.00% 0	2.99% 2	32.84% 22	64.18% 43	67

Participation and Involvement



#	Field	Strongly Disagree	Disagree	Agree	Strongly Agree	Total
1	Participation in school events made me feel more connected to the university.	0.00% 0	14.58% 7	45.83% 22	39.58% 19	48
2	Participation in internship and co-op projects made me feel more connected to those in my program/major.	1.85% 1	1.85% 1	42.59% 23	53.70% 29	54
3	Participation in the Student Government Association provided an opportunity for my voice to be heard in the university.	0.00% 0	10.00% 3	30.00% 9	60.00% 18	30
4	Participation in student leadership training provided the skills for me to have a successful academic career.	2.78% 1	2.78% 1	44.44% 16	50.00% 18	36
5	Participation in student organizations provided an opportunity for me to learn from my peers.	0.00% 0	5.56% 2	38.89% 1 4	55.56% 20	36



What is your current status? (mark all that apply)

#	Field	Choic Cour	
1	Active military service or dependent	0.00%	0
2	Self-employed	2.56%	2
3	Employed full-time	39.74%	31
4	Employed part-time	16.67%	13
5	Unemployed, seeking work	24.36%	19
6	Unemployed, not seeking employment	1.28%	1
8	Continuing as a full-time student at a 4-yr college after graduation	3.85%	3
9	Continuing as a part-time student at a 4-yr college after graduation	3.85%	3
10	Volunteer	1.28%	1
11	Other	6.41%	5
			78

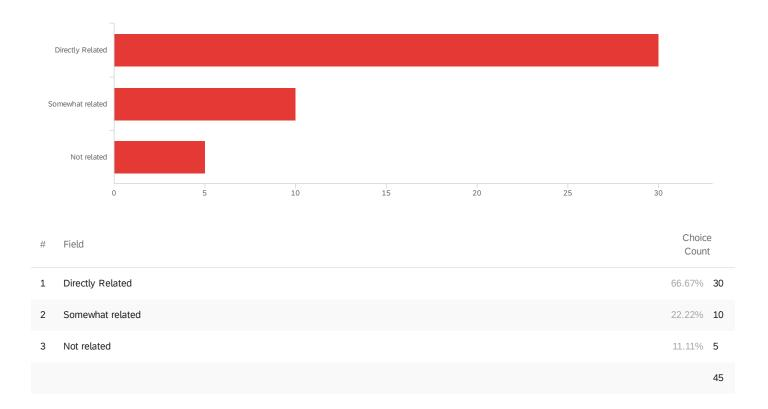
Other

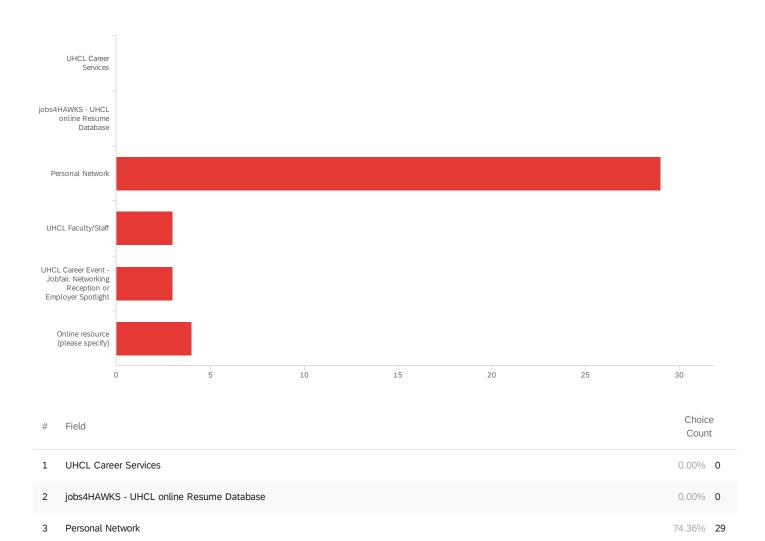
Unpaid Internship

Intern

Participating in a full-time unpaid student-teaching internship

To what extent is your employment related to your major or area of study at UHCL?





How did you find your position? (Please check all that apply)

Online resource (please specify)

UHCL Faculty/Staff

UHCL Career Event - Jobfair, Networking Reception or Employer Spotlight

Online resource (please specify)

Heb

4

5

6

internet search

Indeed

7.69% **3**

7.69% 3

10.26% 4

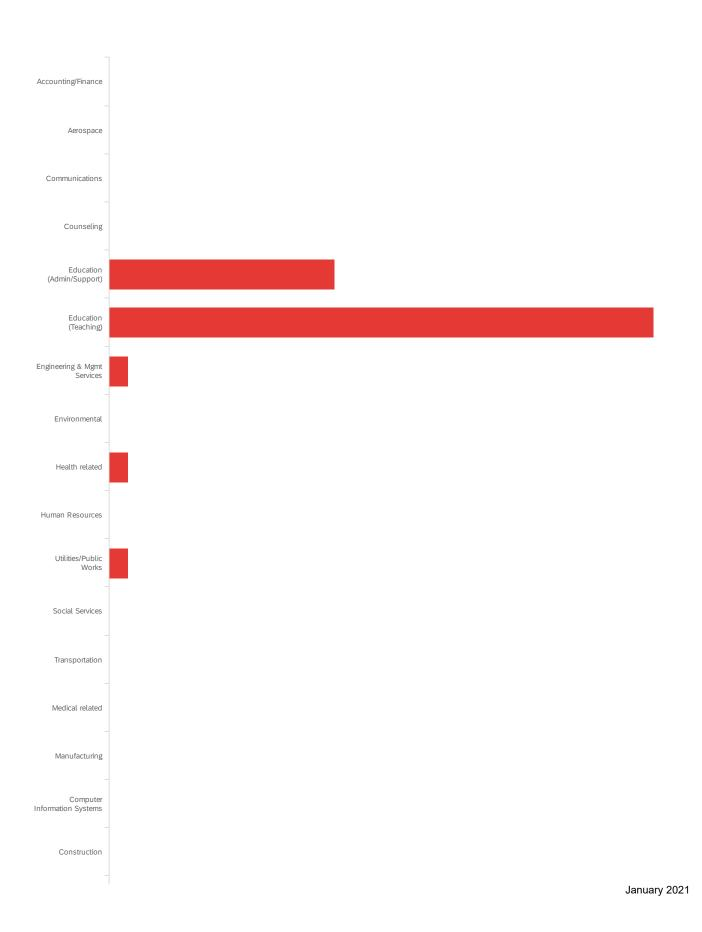
39

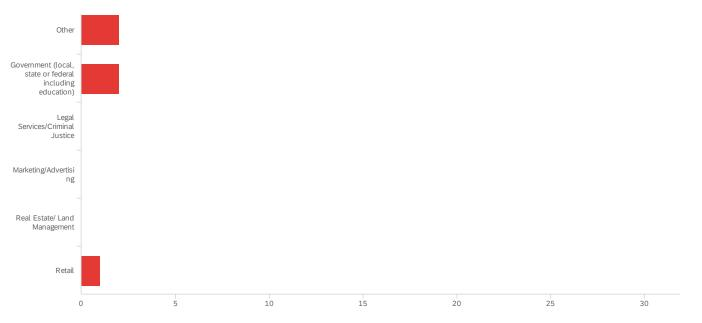
What is your current position?

Job Title:	Employer:
Substitute Teacher	CCISD
Librarian	Clear Creek ISD
Teacher	GCCISD
Inclusion Teacher	Channelview ISD
Middle School Librarian	Stafford Municipal School District
Teacher assistant	Hisd
Curbside	HEB
ESL Aide	Deer Park ISD
Reading Teacher	Pasadena ISD
Educator	N/A
Bilingual Kindergarten Teacher	Aldine ISD-Vardeman EC/Pk/K
Waitress	IHOP
SPED Resource Aide	Galena Park ISD
Nanny	Rebecca Valentino
Title 1 Aide	Pasadena Isd
Paraprofessional	San Jacinto Elementary
Librarian	Lamar CISD
Teacher	Alief ISD
SPED Resource Aide	Galena Park ISD
PreK Teacher	Pasadena ISD
Substitute teacher	CCISD
Enrollment Specialist	KinderCare Learning Center

Job Title:	Employer:
Teaching Assistant	HISD
Activity Coordinator	CIS-ACE
Teacher	Pasadena ISD
Teacher	Pasadena ISD
Educator Elementary	Harris County Department of Education
Gymnastics Coach	Acrosports
Elementary Library Supervisor	Abilene ISD
AB Paraprofessional	Cypress Fairbanks ISD
Intern	CCISD
Customer Service	Kroger
Substitute teacher	CCISD
Student-Teaching Intern	Clear Creek ISD
Aide	Pasadena Isd
Contract Therapist	Heights Treatment Center
Server	Brinker
Substitute teacher	LPISD

Which industry best describes your current place of employment? (Choose all that apply)





#	Field	Choic Coun	
1	Accounting/Finance	0.00%	0
2	Aerospace	0.00%	0
3	Communications	0.00%	0
7	Counseling	0.00%	0
8	Education (Admin/Support)	24.49%	12
9	Education (Teaching)	59.18%	29
10	Engineering & Mgmt Services	2.04%	1
11	Environmental	0.00%	0
15	Health related	2.04%	1
16	Human Resources	0.00%	0
17	Utilities/Public Works	2.04%	1
18	Social Services	0.00%	0
19	Transportation	0.00%	0
20	Medical related	0.00%	0
21	Manufacturing	0.00%	0
24	Computer Information Systems	0.00%	0
25	Construction	0.00%	0
26	Other	4.08%	2

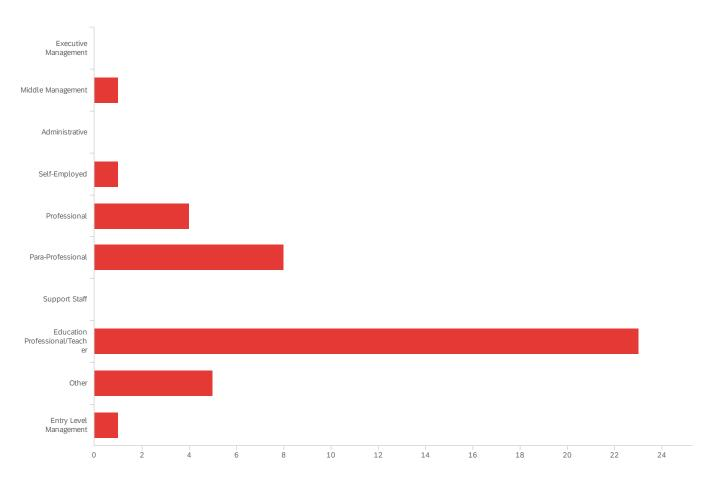
#	Field	Choid Cour	
27	Government (local, state or federal including education)	4.08%	2
28	Legal Services/Criminal Justice	0.00%	0
29	Marketing/Advertising	0.00%	0
30	Real Estate/ Land Management	0.00%	0
31	Retail	2.04%	1
			49

Other

Child care

Child Care

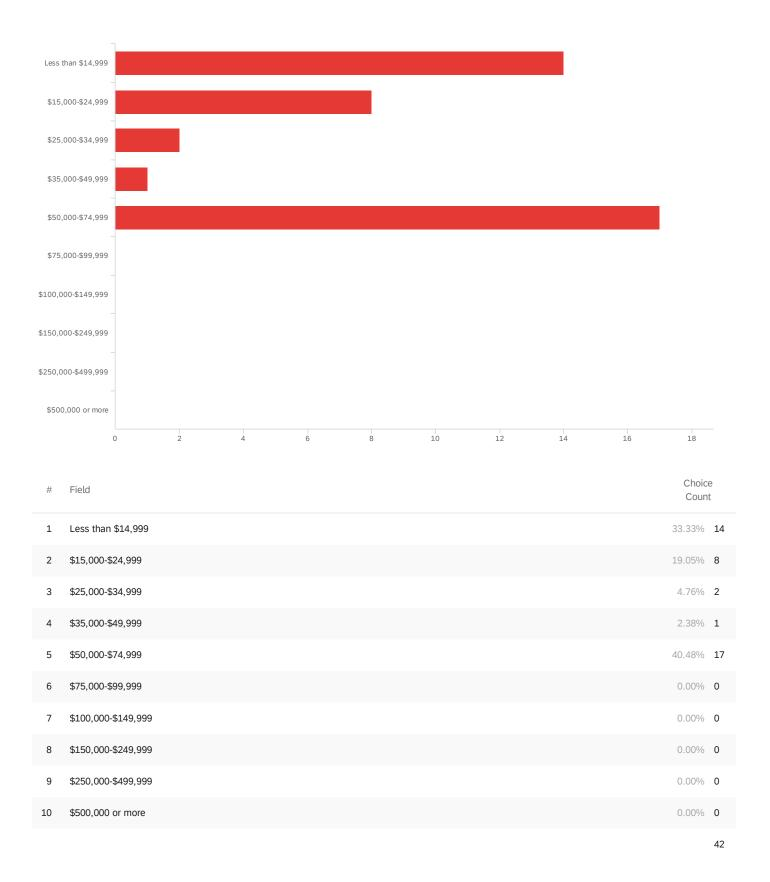
What best describes your current professional position? (pick one that best fits you)



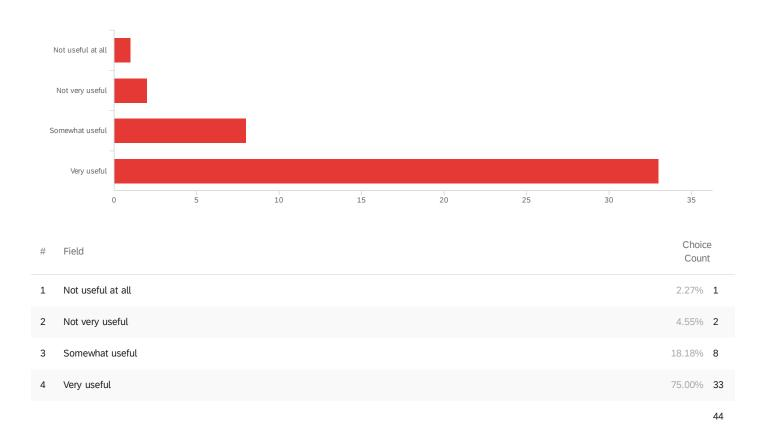
#	Field	Choic Coun	
1	Executive Management	0.00%	0
2	Middle Management	2.33%	1
3	Administrative	0.00%	0
4	Self-Employed	2.33%	1
5	Professional	9.30%	4
6	Para-Professional	18.60%	8
7	Support Staff	0.00%	0
8	Education Professional/Teacher	53.49%	23
9	Other	11.63%	5
10	Entry Level Management	2.33%	1

January 2021

What is your current yearly salary range?



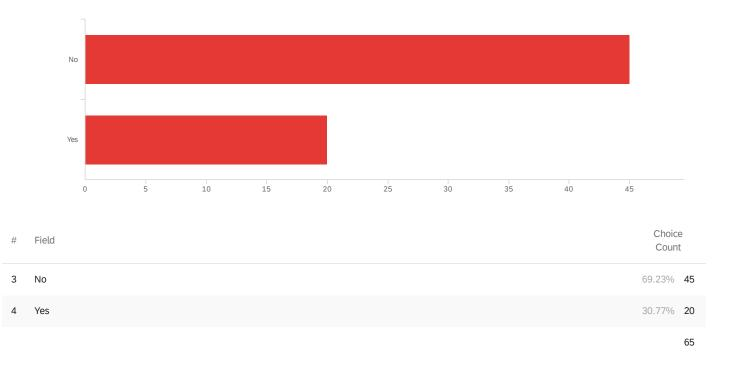
How useful is what you learned at UHCL in your day-to-day work at your place of



employment?

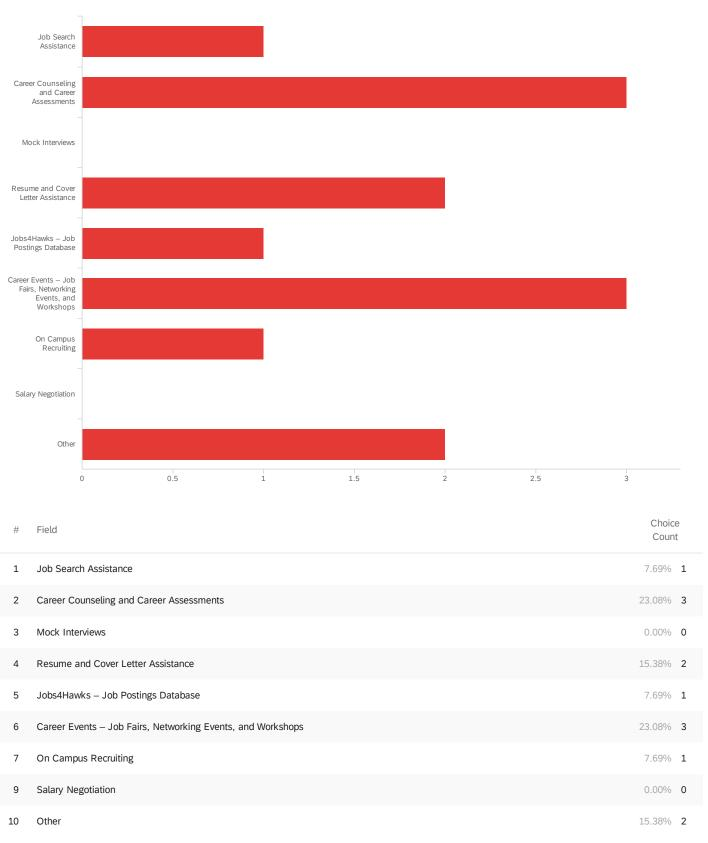
If you are thinking of a new career or a career change, would you like to speak with a

Career Counselor?



I would like to speak with a Career Counselor regarding

(please note that you must provide your contact information below if you wish us to contact you):



January 2021

If you have plans for additional education, where are you planning to attend?

If you have plans for additional education, where are you planning to atten...

UHCL			
Masters			
UHCL			

If you plan to attend another institution, what is the name of that univers...

If you plan to continue your education, what is the highest degree you plan to earn (choose

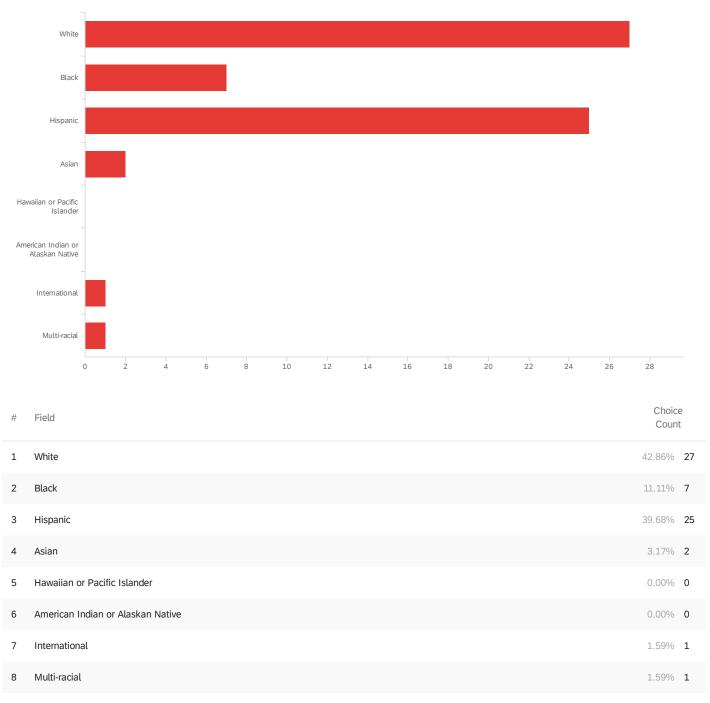




Gender



Ethnicity

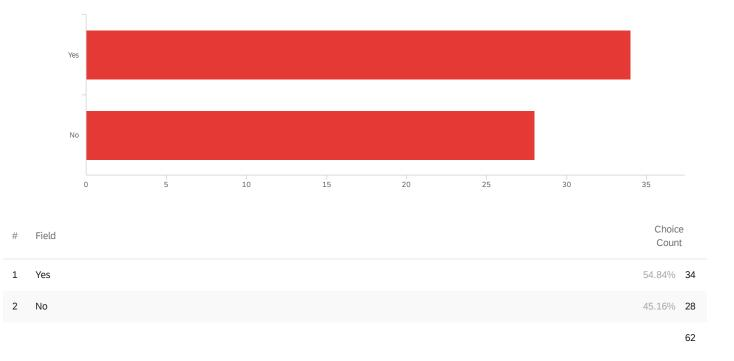


63

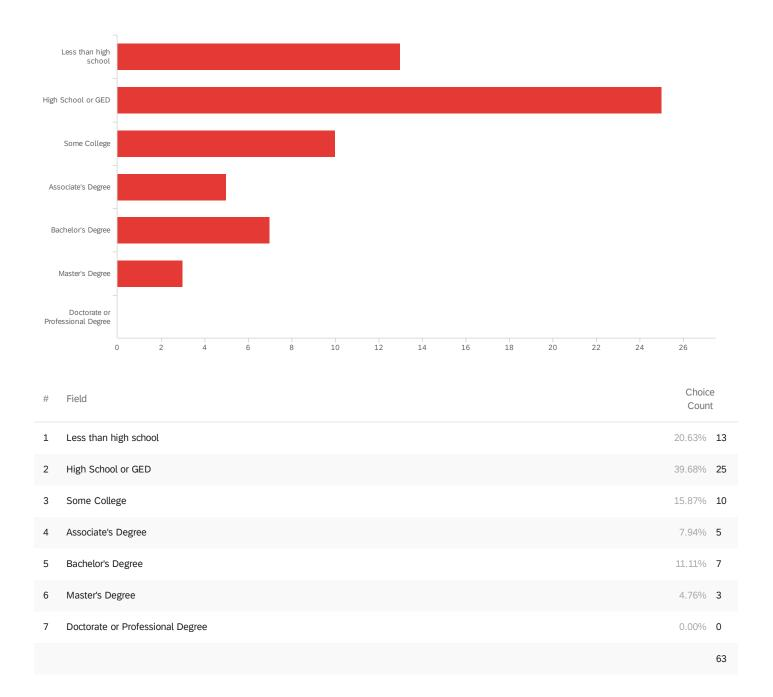
Citizenship:



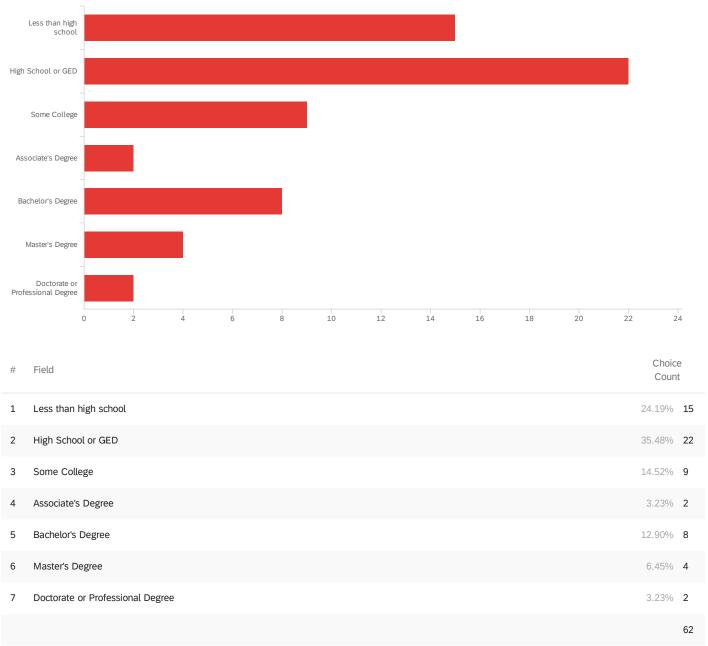
Are you the first person in your family to obtain a degree?



What is the highest level of education achieved by your mother or female guardian?

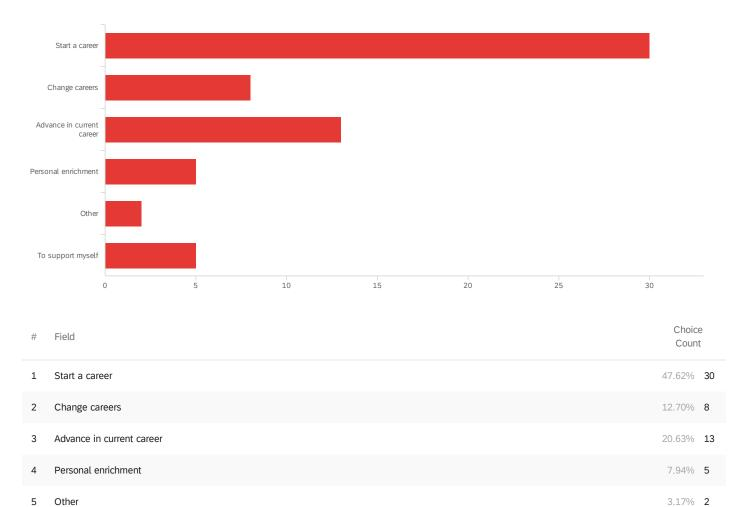


What is the highest level of education achieved by your father or male guardian?



Showing rows 1 - 8 of 8

What was your primary reason for obtaining a degree?



- 5 Other
- 6 To support myself

63

7.94% 5

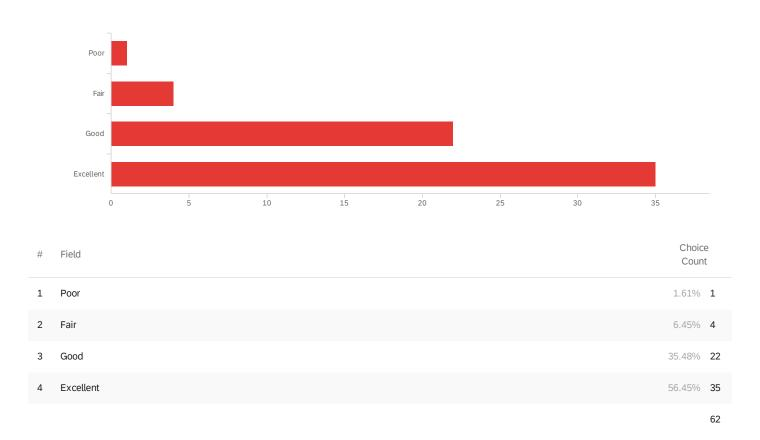
If other, please specify:

If other, please specify:

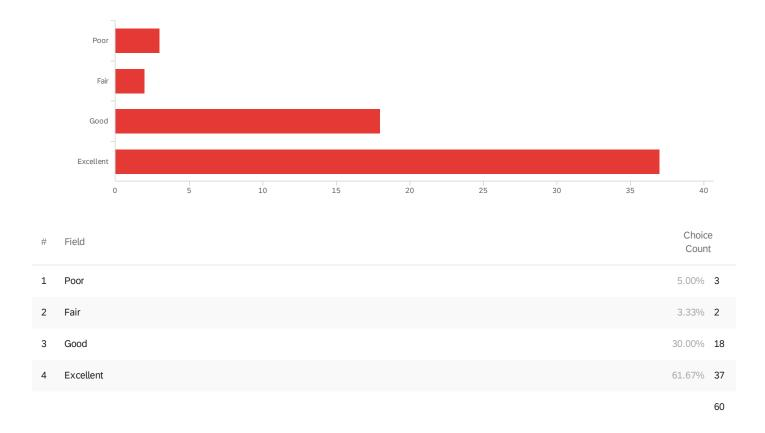
Break generational curses!

So my kids could have a better life than I did

I love UHCL. I have grown educational and self growth in education.

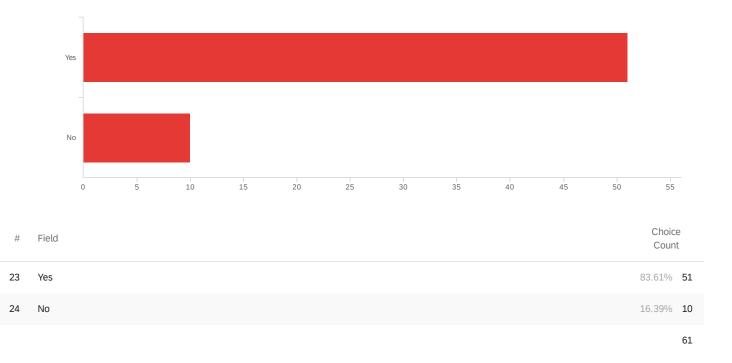


Looking back, how would you evaluate the overall education you received at UHCL?

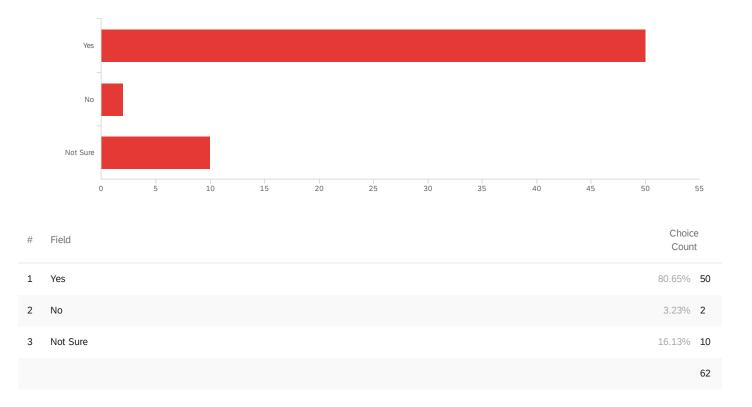


Looking back, how would you evaluate your overall experiences?

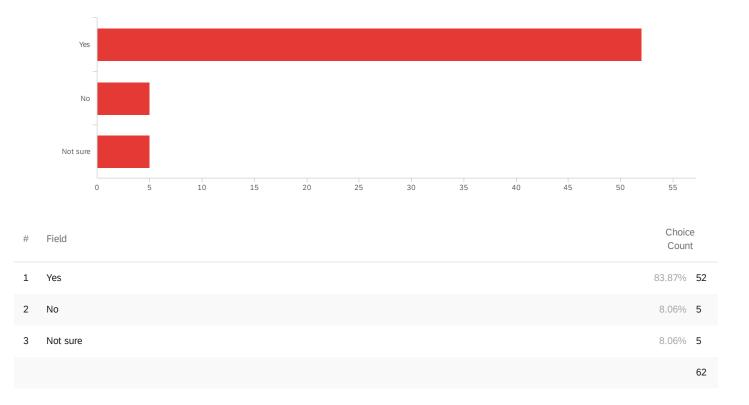
In your opinion, did UHCL provide an education worthy of your yearly tuition and fees?



Would you still choose to attend UHCL?



Would you still choose the same program of study?



Would you recommend UHCL to friends and family considering college?



End of Report