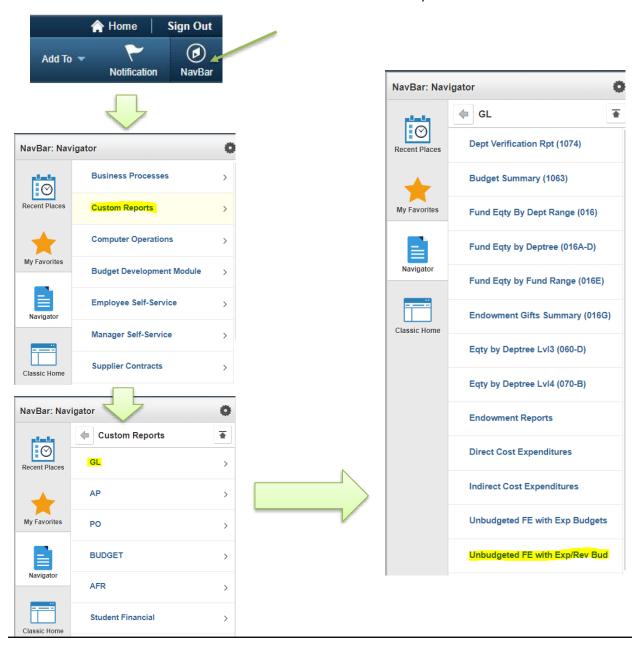


SUBJECT: The Unbudgeted Fund Equity with Rev/Expense Report (UGLS033A)

Page 1 of 6

The Unbudgeted Fund Equity with Revenue/Expense Report (UGLC033A) Report provides the amount of Fund Equity net of all commitments (open and soft), current budget reference expenditure BBA, and unrealized income. An assumption is made that the income budgeted for the year will be received allowing a greater amount of Fund Equity available for budgeting. This amount is sometimes referred to as "Unbudgeted Reserve".

NAVIGATION: CUSTOM REPORTS – GL – UNBUDGETED FE WITH REV/EXP BUD



Last Update Date: August 13, 2021



SUBJECT: The Unbudgeted Fund Equity with Rev/Expense Report (UGLS033A) Page 2 of 6

Unbudgeted Fund Equity (1033)			
Run Control ID: 1033A		Report Manager Process Monitor	Run
Business Unit: 00759	Fiscal Year: 2021	Accounting Period: 12	
Department Tree Range ▼	Tree Node: C0100		
Department: Tree Range V	Tree Node: C0100		

- 1. Enter "00759" for the Business Unit.
- 2. Enter the Fiscal Year and Accounting Period the report is to be run for. The Accounting Period reflects data through that period. If the report is to be run for the whole year, the Period should be "998".
- 3. Enter the Department Type from the drop-down box. The values are:

All - Run the report for all Clear Lake departments

Some - Run the report for one department or a range of departments

Tree Range - Run the report for the departments that rollup to the summary

treenode entered.

Based on the type chosen, enter the Department ID value the report is to be run for.

4. Click Run



SUBJECT: The Unbudgeted Fund Equity with Rev/Expense Report (UGLS033A)

Page 3 of 6

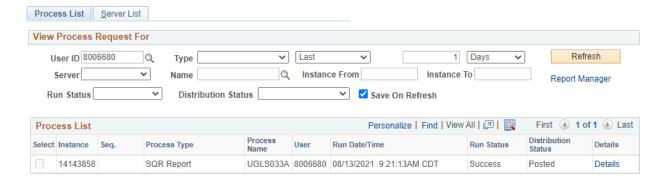
The Process Scheduler Request page is displayed:

Process Scheduler Request



- 5. Check the Select box for the Unbudgeted FE with Exp/Rev Bud.
- 6. Click which will return the criteria page.
- 7. Click the Process Monitor hyperlink to drill down to the report.

The Process List page is displayed:



8. Click the Details hyperlink to drill down to the Process Detail page.

UGLS033A Report Last Update Date: August 13, 2021

SUBJECT: The Unbudgeted Fund Equity with Rev/Expense Report (UGLS033A) Page 4 of 6

 Date/Time
 Actions

 Request Created On 08/13/2021 9:22:04AM CDT
 Parameters
 Transfer

 Run Anytime After 08/13/2021 9:21:13AM CDT
 Message Log

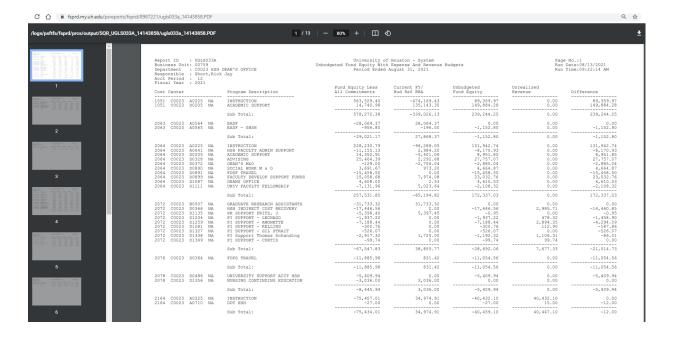
 Began Process At 08/13/2021 9:22:14AM CDT
 Batch Timings

 Ended Process At 08/13/2021 9:22:28AM CDT
 View Log/Trace

9. Click the View Log/Trace hyperlink to bring up the View Log/Trace page:

File List						
Name	File Size (bytes)	Datetime Created				
SQR_UGLS033A_14143858.log	1,738	08/13/2021 9:22:28.790820AM CDT				
ugls033a_14143858.PDF	21,021	08/13/2021 9:22:28.790820AM CDT				
ugls033a_14143858.out	789	08/13/2021 9:22:28.790820AM CDT				

10. Click the .pdf link to bring up the formatted report in a new internet window:





SUBJECT: The Unbudgeted Fund Equity with Rev/Expense Report (UGLS033A)

Page 5 of 6

HOW TO READ THE REPORT

Fund Equity Less All Commitments

This is the amount of total funds available since the inception of the cost center adjusted for remaining Open and Soft Commitments. If this number is a positive number (debit balance) the cost center is in a deficit position. If this number is a negative number (credit balance), the cost center has available funds.

Current FY/Bud Ref BBA

This is the current Budget Reference Expenditure BBA. This is the same number as the Total Expense for the current budget reference under the Budget Available column of the UGLS1074.1 report.

Unbudgeted Fund Equity

This is the sum of the first 2 columns and represents the amount of fund equity remaining that hasn't been budgeted already.

Unrealized Revenue

This is the current budget reference revenue BBA. This is the same number as the Total Revenue for the current budget reference under the Budget Available column of the UGLS1074.1 report. A positive number indicates additional revenue has been received and needs to be budgeted. A negative number indicates the amount of revenue still to be collected based on the amount of the revenue budget.

Difference

This is the sum of the Unbudgeted Fund Equity and the Unrealized Revenue. This fund equity can be budgeted assuming all the revenue that was budgeted will be collected. This is also called "Unbudgeted Reserve".

UGLS033A Report Last Update Date: August 13, 2021



SUBJECT: The Unbudgeted Fund Equity with Rev/Expense Report (UGLS033A)

Page 6 of 6

Last Review Date: August 13, 2021

Report ID : UGLS033A Business Unit: 00759 Department : C0023 HSH DE Responsible : Short, Rick Ja Acct Period : 12		Unbudgeted Fund Equity With	Houston - System Expense And Revenue I August 31, 2021	Budgets	Run D	No.:1 late:08/13/2021 ime:09:22:14 AM
	Program Description	Fund Equity Less All Commitments	Current FY/ Bud Ref BBA	Unbudgeted Fund Equity	Unrealized Revenue	Difference
1051 C0023 A0225 NA	INSTRUCTION ACADEMIC SUPPORT	563,529.40 14,740.98	-474,169.43 135,143.30	89,359.97 149,884.28	0.00 0.00	89,359.97 149,884.28
	Sub Total:	578,270.38	-339,026.13	239,244.25	0.00	239,244.25
	EASF - SHSH	-28,064.37 -956.80	28,064.37 -196.00	0.00 -1,152.80	0.00 0.00	0.00 -1,152.80
	Sub Total:	-29,021.17	27,868.37	-1,152.80	0.00	-1,152.80
2064 C0023 A0641 NA 2064 C0023 D0328 NA 2064 C0023 D0328 NA 2064 C0023 D0372 NA 2064 C0023 D0890 NA 2064 C0023 D0891 NA 2064 C0023 D0899 NA 2064 C0023 D0891 NA	INSTRUCTION HSH FACULTY ADMIN SUPPORT ACADEMIC SUPPORT ADVISING DEAN'S MGO SOCIAL WORK M & O FDSF TRAVEL FACULTY DEVELOP SUPPORT FUNDS DEANS OFFICE UNIV FACULTY FELLOWSHIP	228,230.79 -11,155.13 14,352.91 25,464.39 -129.00 3,691.67 -15,458.50 15,058.68 4,608.00 -7,131.96	-96,288.05 2,984.20 -5,401.06 2,292.68 -2,756.04 973.20 0.00 7,974.08 2.53 5,023.64	131,942.74 -8,170.93 8,951.85 27,757.07 -2,885.04 4,664.87 -15,458.50 23,032.76 4,610.53 -2,108.32	0.00 0.00 0.00 0.00 0.00 0.00 0.00 0.0	131,942.74 -8,170.93 8,951.85 27,757.07 -2,885.04 4,664.87 -15,458.50 23,032.76 4,610.53 -2,108.32
	Sub Total:	257,531.85	-85,194.82	172,337.03	0.00	172,337.03
2072 C0023 D0366 NA 1 2072 C0023 D1135 NA 1 2072 C0023 D1234 NA 1 2072 C0023 D1259 NA 1	GRADUATE RESEARCH ASSISTANTS HSH INDIRECT COST RECOVERY PR SUPPORT FRITZ, J PI SUPPORT - LECHAGO PI SUPPORT - AMONETTE PI SUPPORT - KELLING	-31,733.32 -17,446.56 -5,398.40 -1,937.22 -7,188.44 -300.76	31,733.32 0.00 5,397.45 0.00 0.00	0.00 -17,446.56 -0.95 -1,937.22 -7,188.44 -300.76	0.00 2,985.71 0.00 478.32 2,894.35 112.90	0.00 -14,460.85 -0.95 -1,458.90 -4,294.09 -187.86
	PI Support Thomas Schanding	-2,917.32	1,725.00	-1,192.32	1,106.31	-86.01
2072 C0023 D1349 NA	PI SUPPORT - CURTIS	-99.74	0.00	-99.74	99.74	0.00
	Sub Total:	-67,547.83	38,855.77	-28,692.06	7,677.33	-21,014.73
	FDFS TRAVEL	-11,885.98	831.42	-11,054.56	0.00	11,054.56
	Sub Total:	-11,885.98	831.42	-11,054.56	0.00	-11,054.56
	UNIVERSITY SUPPORT ACCT HSH NURSING CONTINUING EDUCATION	-5,409.94 -3,036.00	3,036.00 	-5,409.94 0.00	0.00 0.00	-5,409.94 0.00
	Sub Total:	-8,445.94	3,036.00	-5,409.94	0.00	-5,409.94
2164 C0023 A0225 NA 2164 C0023 A0710 NA	INSTRUCTION DDT HSH	-75,407.01 -27.00	34,974.91	-40,432.10 -27.00	40,432.10	0.00 -12.00
This tips to Available 5	nd Fauity	-75,434.01	34,974.91	-40,459.10	40,447.10	-12.00
This ties to Available Fur on the Balance Sheet (10 Soft Commitments for th Budget Reference on Sec the 1074 Report (1074.1).	774.6) less This ties Current ction 1 of Reference	Budget of Colu	ımn 1 Bud	is the Current get Reference enue BBA.	This is the sum of Column 4. A negative there is additional budget. A positive there is no fund equit	number means Fund Equity to number means